















Audit Report



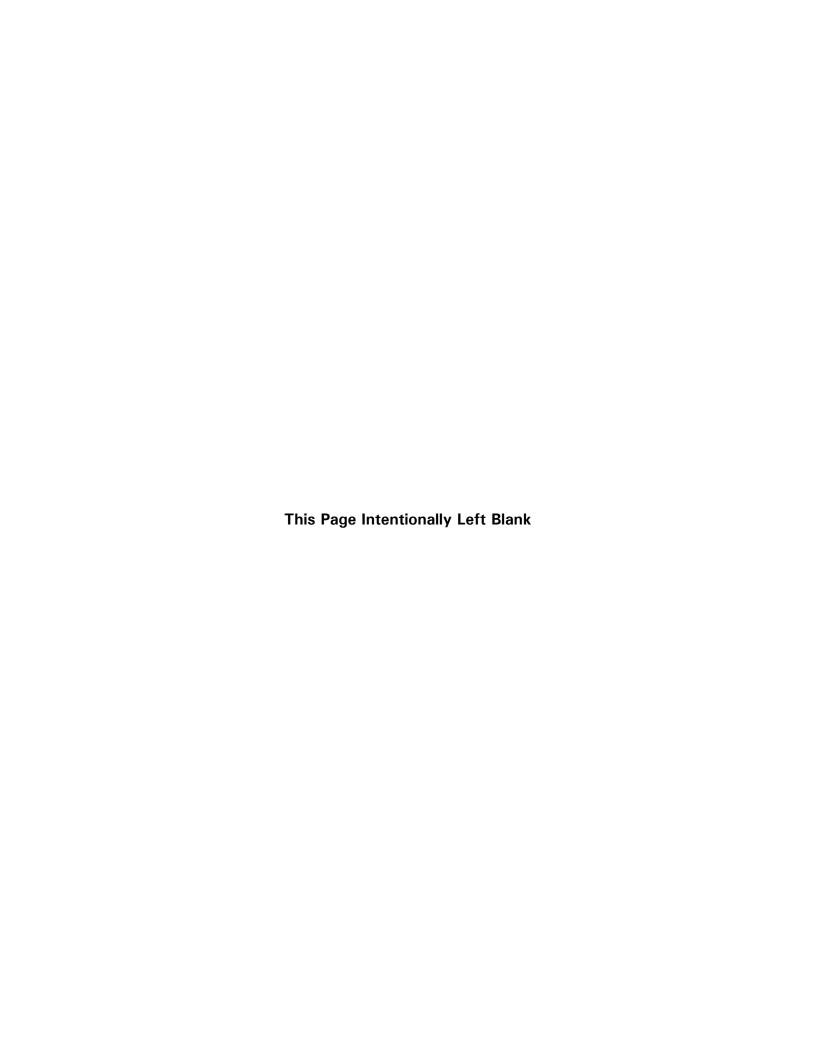
OIG-23-006

FINANCIAL MANAGEMENT

Audit of the Community Development Financial Institutions Fund's Financial Statements for Fiscal Years 2022 and 2021

November 14, 2022

Office of Inspector General Department of the Treasury





DEPARTMENT OF THE TREASURY WASHINGTON, D. C. 20220

November 14, 2022

MEMORANDUM FOR JODIE HARRIS, DIRECTOR COMMUNITY DEVELOPMENT FINANCIAL INSTITUTIONS FUND

FROM: Ade O. Bankole /s/

Director, Financial Statement Audits

SUBJECT: Audit of the Community Development Financial Institutions

Fund's Financial Statements for Fiscal Years 2022 and 2021

We hereby transmit the attached subject report. Under a contract monitored by our office, KPMG LLP (KPMG), a certified independent public accounting firm, audited the financial statements of the Community Development Financial Institutions (CDFI) Fund as of September 30, 2022 and 2021, and for the years then ended. The contract required that the audit be performed in accordance with U.S. generally accepted government auditing standards, Office of Management and Budget Bulletin No. 22-01, *Audit Requirements for Federal Financial Statements*, and the Government Accountability Office/Council of the Inspectors General on Integrity and Efficiency, *Financial Audit Manual*.

In its audit of the CDFI Fund, KPMG found

- the financial statements were fairly presented, in all material respects, in accordance with U.S. generally accepted accounting principles;
- no deficiencies in internal control over financial reporting that are considered material weaknesses; and
- no instances of reportable noncompliance with laws, regulations, contracts, and grant agreements tested.

In connection with the contract, we reviewed KPMG's report and related documentation and inquired of its representatives. Our review, as differentiated from an audit performed in accordance with U.S. generally accepted government auditing standards, was not intended to enable us to express, and we do not express, an opinion on the CDFI Fund's financial statements or conclusions about the effectiveness of internal control or compliance with laws and regulations. KPMG is responsible for the attached auditors' report dated November 14, 2022, and the conclusions expressed therein. However, our review disclosed no instances

Page 2

where KPMG did not comply, in all material respects, with U.S. generally accepted government auditing standards.

If you wish to discuss this report, please contact me at (202) 927-5329, or a member of your staff may contact Catherine Yi, Audit Manager, Financial Statement Audits, at (202) 927-5591.

Attachment



AGENCY FINANCIAL REPORT FISCAL YEAR 2022

Community Development Financial Institutions Fund U.S. Department of the Treasury

This page has been intentionally left blank.

TABLE OF CONTENTS

Message from the Director
Overview
Program Discussion and Analysis
Bank Enterprise Award Program
Capital Magnet Fund
CDFI Bond Guarantee Program
CDFI Equitable Recovery Program
CDFI Program
CDFI Rapid Response Program
Economic Mobility Corps
Native Initiatives
New Markets Tax Credit Program
Small Dollar Loan Program
Administrative Discussion and Analysis
Status of Financial Management
Independent Auditors' Report
Financial Statement and Notes
Appendix: Glossary of Acronyms

Notes:
Capitalized terms used but not defined in this document have the meanings as defined in the CDF Fund's authorizing statute, applicable program regulations, or applicable notice of availability.
Numerals with decimal units are shown to one decimal place and are rounded to the nearest tenth. For example, 1.24 million is rounded down to 1.2 million, and 1.25 is rounded up to 1.3 million.

MESSAGE FROM THE DIRECTOR

I am pleased to present the fiscal year (FY) 2022 Agency Financial Report for the U.S. Department of the Treasury's Community Development Financial Institutions Fund (CDFI Fund).

Since its inception in 1994, the CDFI Fund has provided more than \$5.5 billion through a variety of monetary award programs, \$66.0 billion in tax credits through the New Markets Tax Credit Program and has guaranteed more than \$2.1 billion in bonds through the CDFI Bond Guarantee Program, all to increase the impact of Community Development Financial Institutions (CDFIs) and other community development organizations in economically distressed and underserved communities. During this time, the CDFI Fund has helped build the capacity of more than 1,380 Certified CDFIs, which are located in all 50 states as well as in the District of Columbia, Guam, and Puerto Rico.

CDFI Fund award recipients have successfully leveraged billions in private sector investment to create jobs, build affordable housing, build essential community facilities, provide financial counseling, and invest in neighborhood revitalization initiatives—all in distressed and underserved communities lacking access to traditional lending or banking institutions.

As the country continues to recover from the economic impacts of the COVID-19 pandemic, these Certified CDFIs are on the front lines responding to the needs of these very communities. In fact, since the start of the pandemic, initial reporting shows that CDFI Rapid Response Program and Financial Assistance recipients combined have reported lending or investing more than \$90 billion.

In FY 2022, requests for the CDFI Fund's awards continued to exceed the supply of resources for almost every one of our programs, demonstrating strong applicant demand. This year, more than 40% of all Certified CDFIs applied for Financial Assistance or Technical Assistance funding, making it the largest number of organizations ever to apply to a single round of the CDFI Program and NACA Program.

FY 2022 CDFI Fund Programs - Program Demand

Dungung		
Program	Requested	Available
Bank Enterprise Award Program ¹	N/A	\$35.0 million
Capital Magnet Fund ²	N/A	\$331.1 million
CDFI Bond Guarantee Program	\$705.0 million	\$355.0 million

¹ The CDFI Fund plans to accept applications for a joint FY 2022 and FY 2023 BEA Program application round in spring 2023.

² The CDFI Fund anticipates opening the FY 2022 round of the CMF in January 2023.

CDFI Equitable Recovery Program	\$7.7 billion	\$1.7 billion
CDFI Program - Base-Financial Assistance and Technical Assistance	\$411.0 million	\$140.9 million
CDFI Program and NACA Program - Disability Funds- Financial Assistance	\$9.5 million	\$10.0 million
CDFI Program and NACA Program - Healthy Food Financing Initiative-Financial Assistance	\$59.0 million	\$23.0 million
CDFI Program and NACA Program - Persistent Poverty County-Financial Assistance	\$70.1 million	\$21.4 million
Native American CDFI Assistance Program (NACA Program) – Base Financial Assistance and Technical Assistance	\$28.2 million	\$19.2 million
New Markets Tax Credit Program ³	\$14.7 billion	\$5.0 billion
Small Dollar Loan Program	\$32.1 million	\$11.4 million

We are humbled by and proud of the growing recognition of the vital role this nationwide network of CDFIs, Community Development Entities, and mission-driven, community-based organizations plays by providing critically needed capital, credit and financial services to underserved communities trying to rebuild from the economic impacts of the events of the last several years. And we are thankful for the continued broad bipartisan support for our programs.

The increased resources the CDFI Fund received this year has enabled us to our make the largest awards under two of our programs. In June, we announced over \$336.4 million in awards under the Capital Magnet Fund – almost double the amount of awards announced last year. And in September, we announced the approval of \$355 million in bond issuances, the largest ever under the CDFI Bond Guarantee Program.

In addition to administering our suite of programs, the CDFI Fund also advanced several key administrative and program initiatives to maximize its impact, efficiency, and accessibility this year. These included:

Opening the funding round for the CDFI Equitable Recovery Program (CDFI ERP) –
 authorized by the Consolidated Appropriations Act, 2021 (P.L. 116-260) – which will
 provide \$1.75 billion in grants to CDFIs to support lending and investment activities in
 low- or moderate-income communities disproportionately impacted by the COVID-19
 pandemic. The program also enables CDFIs to build capacity by acquiring technology,
 staff, and other tools necessary to plan and execute the activities under a CDFI ERP

6

³ Numbers reflect the calendar year (CY) 2021 round of the program, which opened on November 4, 2021. The CDFI Fund expects to announce the awards in the first quarter of FY 2023.

award.

- Launching the New Markets Tax Credit (NMTC) Native Initiative, which is an effort to increase NMTC investment in NMTC Native Areas⁴. This initiative will include a review of existing community and economic development research related to NMTC Native Areas, the administration of a survey to participants in past NMTC investments in NMTC Native Areas. The research and survey findings will be used to develop a Self-Assessment Guide, case studies, and training materials for technical workshops. The technical workshops will be targeted to Community Development Entities that are Native owned or controlled, Native CDFIs, and other tribal entities that focus on investing in NMTC Native Areas.
- Advancing our efforts to revise the CDFI Certification Application and Annual
 Certification and Data Collection Report (ACR), as well as updating our methods for
 collecting transactional level data from Certified CDFIs. In designing the new
 Application, we were purposeful in setting high standards for mission, responsible
 products and services, accountability, conduct, and performance.

As we continued to further our work to support the nationwide network of CDFIs, Community Development Entities, and mission-driven, community-based organizations working on the front lines, we reflect with pride on the significant progress we have made this year to support underserved communities march toward equitable prosperity.

The accomplishments outlined in this report would not have been possible were it not for the hard work, dedicated service, and professionalism of the CDFI Fund staff—to whom I am forever grateful.

Jodie Harris Director

Judy Hamis

Community Development Financial Institutions Fund

November 14, 2022

⁴ Federal Indian Reservations, Off-Reservation Trust Lands, Hawaiian Home Lands, and Alaska Native Village Statistical Areas, are collectively referred to as NMTC Native Areas.

 ${\it This page has been intentionally left blank.}$

OVERVIEW

The Community Development Financial Institutions Fund

The Creation of the CDFI Fund

Established by the Riegle Community Development and Regulatory Improvement Act of 1994 (Riegle Act; P.L. 103-325), the Community Development Financial Institutions Fund (CDFI Fund) has worked for more than a quarter of a century to generate economic opportunity where it is needed most.

People and communities with limited access to financial services and products lack the tools they need to save for the future, build credit, buy a home, start a business, and develop affordable housing and community facilities. As a result, they have fewer opportunities to grow and thrive and fewer opportunities to join America's economic mainstream.

The CDFI Fund's Vision

An America in which all people and communities have access to the investment capital and financial services they need to prosper.

The CDFI Fund's Mission

To expand economic opportunity for underserved people and communities by supporting the growth and capacity of a national network of community development lenders, investors, and financial service providers.

The Work of the CDFI Fund

The CDFI Fund's role is to generate economic opportunity in underserved low-income communities by expanding access to credit, capital, and financial services. It accomplishes this by providing capital through the following active programs in FY 2022:

- Bank Enterprise Award Program (BEA Program) Provides monetary awards to federally-insured banks and thrifts that demonstrate increased lending, investment, and service activities in the most economically distressed communities and/or in Certified CDFIs.
- Capital Magnet Fund (CMF) Provides awards to Certified CDFIs and nonprofit affordable
 housing organizations for the development, preservation, rehabilitation, and purchase of
 affordable housing and for related economic development in low-income communities.
- **CDFI Bond Guarantee Program** Serves as a source of long-term, low-cost capital for CDFIs by guaranteeing bonds issued to support CDFIs that make investments for eligible community or economic development purposes.

- CDFI Equitable Recovery Program (CDFI ERP) Provides grants to Certified CDFIs to
 expand lending in Low- and Moderate-Income communities and to people
 disproportionately impacted by the COVID-19 pandemic. Also enables Certified CDFIs to
 build organizational capacity to accomplish their objectives for a CDFI ERP award. The
 program consists of a single application round conducted during FY 2022 and FY 2023.
- Community Development Financial Institutions Program (CDFI Program) Provides
 Financial Assistance and Technical Assistance awards to help Certified and Emerging CDFIs
 sustain and expand their services and build their technical capacity. The program also
 includes:
 - Healthy Food Financing Initiative (HFFI) Provides Financial Assistance awards to Certified CDFIs that invest in businesses that provide healthy food options, such as grocery stores, farmers markets, bodegas, food co-ops, and urban farms.
 - Disability Funds-Financial Assistance (DF-FA) Provides Financial Assistance awards to Certified CDFIs that wish to expand their financing activities and services to benefit persons with disabilities.
 - **Persistent Poverty County-Financial Assistance (PPC-FA)** Provides Financial Assistance awards to Certified CDFIs that provide Financial Products in Persistent Poverty Counties (PPCs).
- CDFI Rapid Response Program (CDFI RRP) A pandemic recovery program consisting of a single application round conducted in FY 2021 that provided grants for CDFIs to deliver emergency support to distressed and underserved communities suffering from COVID-19 pandemic-related hardship.
- **Economic Mobility Corps (EMC)** A joint initiative of the CDFI Fund and AmeriCorps that places full-time national service members in Certified CDFIs to enhance their capacity to provide financial education and financial counseling.
- Native Initiatives Includes the Native American CDFI Assistance Program (NACA Program), which provides Financial Assistance and Technical Assistance awards to build the capacity of CDFIs serving Native American, Alaska Native, and Native Hawaiian communities.
- New Markets Tax Credit Program (NMTC Program) Awards tax credit allocation authority to Certified Community Development Entities, enabling them to attract investment from the private sector and invest funds in low-income communities.

Small Dollar Loan Program (SDL Program) – Provides Loan Loss Reserve and Technical
Assistance grants to help Certified CDFIs offer fair and affordable small dollar loan
products in communities underserved by mainstream financial institutions.

These awards have leveraged billions of dollars in private sector investment. They have increased the impact of CDFIs, CDEs, and other community-based development organizations by expanding their capacity to deliver the credit, capital, and financial services that generate new economic opportunities in underserved communities.

What is a CDFI?

CDFIs are mission-driven financial institutions that specialize in increasing access to financial services in underserved and low-income areas. They are attuned to the needs of local residents and businesses and their work reflects a participatory approach to community investment and revitalization.

Today, there are 1,380 CDFIs serving urban, rural, and Native communities throughout the United States. CDFIs are found in all 50 states, the District of Columbia, Guam, and Puerto Rico. They bridge diverse public and private sector interests to serve people and places that traditional financial institutions usually do not. CDFIs provide:

- loans to businesses and projects that otherwise would find it difficult to qualify for financing;
- safe, affordable financial services that otherwise would not be available in the community;
- loan rates and terms that are more flexible than those offered by traditional lenders; and
- development services—such as business planning, credit counseling, and homebuyer education—to help their borrowers use credit effectively and build financial strength.

As a result, CDFIs support the creation of small businesses and local jobs and the development of affordable housing, community facilities, and schools—all in places where economic opportunity is needed most.

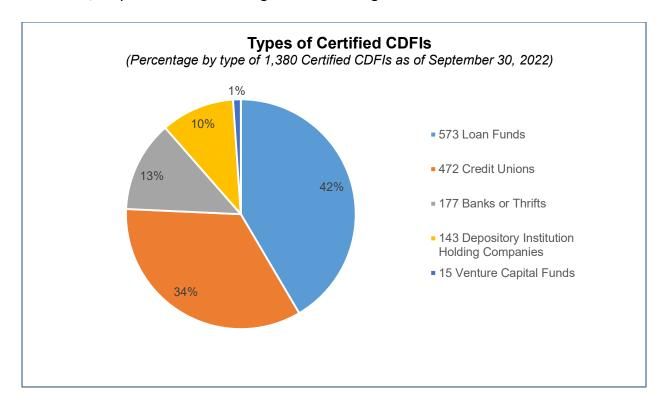
Types of CDFIs

There are four basic types of CDFIs:

1. Community development banks, thrifts, and depository institution holding companies – Regulated, for-profit corporations that provide basic retail banking services, as well as capital to rebuild economically distressed communities through targeted lending and investment.

- **2. Community development credit unions** Regulated, member-owned cooperatives that promote ownership of assets and savings, and provide affordable loans and retail financial services.
- **3.** Community development loan funds Typically nonprofits that provide high-quality loans and development services to microenterprises, small businesses, affordable housing developers, and community service organizations.
- **4. Community development venture capital funds** For-profit and nonprofit organizations that provide equity and debt-with-equity features to businesses in distressed communities.

Although each type of CDFI provides different products and services to different types of customers, they all share a common goal of revitalizing low-income communities.



CDFI Certification

For an organization to be eligible for most of the CDFI Fund's programs, it is required to be certified as a CDFI. To qualify for certification, it must meet seven eligibility requirements:

- 1. Be a legal entity at the time of application.
- 2. Have a primary mission of promoting community development.

- 3. Primarily serve one or more target markets.
- 4. Be an insured depository institution or otherwise have the provision of financial products and services as its predominant business activity.
- 5. Provide development services (such as technical assistance or counseling) in conjunction with its financing activity.
- 6. Maintain accountability to its target market.
- 7. Be a non-governmental entity nor be controlled by any governmental entities.

Once a CDFI has been certified, it must submit an Annual Certification and Data Collection Report (ACR) to allow the CDFI Fund to assess whether the organization remains in compliance with certification requirements and to monitor any changes in the organization's financial and other data.

The most recent ACR indicates that the CDFI industry has nearly \$247.0 billion in total assets and that total liabilities of \$214.2 billion. Net worth for the CDFI industry is nearly \$33.9 billion.⁵

Asset Size of ACR Reporting CDFIs by Institution Type⁶

CDFI Institution Type	Number of Institutions by Type	Sum of Total Assets (\$)	Share of Total Assets (%)	Average of Total Assets (\$)	Median of Total Assets (\$)
Bank/Thrift	124	\$66,145,839,000	26.8%	\$533,434,185	\$330,005,500
Credit Union	285	\$148,824,922,315	60.3%	\$522,192,710	\$142,969,311
Loan Fund	510	\$31,727,551,237	12.8%	\$62,210,885	\$12,087,356
Venture Capital Fund	13	\$286,913,298	0.1%	\$22,070,254	\$8,588,508

 $^{^{\}rm 5}$ Data from the 2021 reporting round of the Annual Certification and Data Collection Report.

⁶ The dollar amounts reported above are based on ACR data submitted for the 2021 reporting cycle by all certified CDFIs required to submit a 2021 ACR. CDFIs certified in 2021 or later were not required to submit a 2021 ACR. The data universe consisted of 1,063 2021 ACR records in the CDFI Fund ACR database as of October 3, 2022. After data cleaning standards were applied, final data analysis was conducted using the 2021 ACR records of 1,020 certified CDFIs. Eighty-eight holding companies were excluded from the analysis above to avoid double-counting since they were certified based on activity of the certified affiliated bank CDFIs.

Total	932	\$246,985,225,850	100.0%	\$265,005,607	\$41,822,274
-------	-----	-------------------	--------	---------------	--------------

What is a CDE?

A Community Development Entity (CDE) is a domestic corporation or partnership that serves as a financial intermediary vehicle for the provision or purchase of loans, investments, or financial counseling in low-income communities. Certification as a CDE allows organizations to participate either directly or indirectly in the NMTC Program.

The NMTC Program attracts investment capital to low-income communities by permitting individual and corporate investors to receive a tax credit against their federal income taxes in exchange for making equity investments in CDEs. A CDE applies to the CDFI Fund to receive the authority to allocate a specified dollar amount of tax credits. The CDE then offers the tax credits to investors in exchange for their investments and uses those funds to make loans to or equity investments in qualified businesses in the community.

Through the NMTC Program, CDEs support many types of businesses, including small businesses. Examples of past investments include manufacturing, food, retail, housing, health care, technology, energy, education, and child care. Communities benefit from the jobs created by these investments, as well as from the community facilities and commercial goods and services the businesses provide.

CDE Certification

In addition to certifying CDFIs, the CDFI Fund certifies CDEs. To be certified as a CDE, an organization must apply for certification and meet three eligibility requirements:

- 1. Be a legal entity at the time of application.
- 2. Have a primary mission of serving low-income communities.
- 3. Be accountable, through representation on a governing board or advisory board, to the residents of its targeted low-income communities.

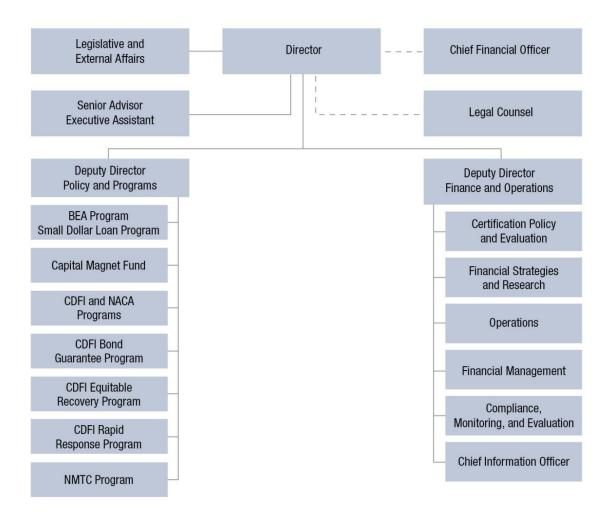
When an organization is certified as a CDE, it is eligible to apply to participate in the NMTC Program.

The Operations of the CDFI Fund

The CDFI Fund is a wholly owned government corporation within the U.S. Department of the Treasury and performs a wide range of functions to ensure that it fulfills its mission.

Organization

The organization chart below shows how the CDFI Fund is structured to best support the active programs it administered in FY 2022.



Community Development Advisory Board

In accordance with the Riegle Act, the CDFI Fund's organization includes a Community Development Advisory Board that advises the Director of the CDFI Fund on policies guiding the activities of the CDFI Fund. The Advisory Board is required to meet at least once each year.

The Advisory Board consists of 15 members: nine private citizens, who are appointed by the President, and six other members—the Secretaries of the Departments of Agriculture, Commerce, Housing and Urban Development, Interior, and Treasury, and the Administrator of the Small Business Administration or his or her designee. The nine private citizens include:

- two officers of existing CDFIs;
- two officers of insured depository institutions;
- two officers of national consumer or public interest organizations;
- two individuals with expertise in community development; and
- one individual with personal experience and specialized expertise in the unique lending and community development issues of Indian tribes on Indian reservations.

The nine private citizens of the Advisory Board select, by majority vote, the Chairperson of the Advisory Board.

Appropriations and Sources of Funding

Congress appropriates funding to the CDFI Fund each year. The appropriation consists of two types of funds:

- Program funds, which are used for financial assistance and technical assistance awards (such as grants, loans, deposits, and equity investments) and capacity building/training contracts, can be obligated over two fiscal years⁷.
- Administrative funds, which are used to cover the costs to administer all the CDFI Fund's
 programs, including the NMTC Program and the CDFI Bond Guarantee Program, must be
 obligated during the fiscal year for which they are appropriated.

In FY 2022, Congress appropriated the CDFI Fund \$295 million through the annual appropriations process. Congress also provided a supplemental appropriation of an additional \$3 billion through the Consolidated Appropriations Act of 2021 (P. L. 116-260) to provide emergency support to CDFIs and communities responding to the COVID-19 pandemic.

Congressional Appropriations

(Amounts in Millions)

Appropriations	FY 2022		FY 2021		
	Amount	Percent	Amount	Percent	
Annual Appropriations:					

⁷ The CDFI Equitable Recovery Program received appropriations in FY 2021 through the Consolidated Appropriations Act of 2021 (P. L. 116-260). These funds have no expiration date. The program round opened in FY 2022 and awards will be awarded in FY 2023.

- BEA Program	\$35.0	11.8%	\$26.0	9.6%
- CDFI Program	\$194.4 ⁸	65.9%	\$188.0	69.6%
- Economic Mobility Corps	\$2.0	0.7%	\$2.0	0.7%
- Native Initiatives	\$21.5	7.3%	\$16.5	6.1%
- Small Dollar Loan Program	\$8.5	2.9%	\$8.5	3.2%
- Administrative Cost	\$33.6	11.4%	\$29.0	10.7%
Total Annual Appropriations	\$295.0	100.0%	\$270.0	100.0%

Appropriations	FY 2022		FY 2021	
	Amount	Percent	Amount	Percent
Supplemental Appropriations:				
- CDFI Rapid Response Program ⁹	-	-	\$1,250.0	41.7%
- CDFI Equitable Recovery Program	-	-	\$1,750.0	58.3%
Total Supplemental Appropriations	-	-	\$3,000.0	100.0%
Total Amounts Funded	\$295.0	100.0%	\$3,270.0	100.0%
Less Amounts Not Obligated ¹⁰	\$231.0		\$1,964.5	
Total Funding Used	\$64.0	21.7% ¹¹	\$1,305.5	39.9%

Appropriations include fiscal year budget authority, and the amount available each year includes any unobligated funds from the prior year¹² that may be carried over. Also, the annual appropriation includes authority to make loans and issue bond guarantees.

It should be noted that the funding for the Capital Magnet Fund is not provided through the annual appropriations process. Instead, it comes from allocations made by two Government-Sponsored Enterprises, the Federal National Mortgage Association (Fannie Mae) and the Federal

⁸ Includes funding for Base-FA, TA, PPC-FA, DF-FA, and HFFI awards.

⁹ The CDFI Rapid Response Program was a pandemic recovery program that was funded by Congress in FY 2021 for a single application round that was conducted in FY 2021.

¹⁰ In FY 2021, the CDFI Fund did not obligate \$1.964 billion, which included \$167.7 million of the CDFI Program, \$25.8 million of the Bank Enterprise Award Program, \$14.6 million of the Native Initiatives, \$2.7 million of the Small Dollar Loan Program, \$2.0 million of the Economic Mobility Corps, and \$1.751 billion of the Emergency Support Program.

In FY 2022, the CDFI Fund did not obligate \$231 million, which included \$172.5 million of the CDFI Program, \$35.0 million of the Bank Enterprise Award Program, \$20.1 million of the Native Initiatives, \$2.0 million of the Economic Mobility Corps, and \$1.4 million of Administrative funding.

¹¹ The percentage of total Annual Appropriations used (excluding Supplemental Appropriations) is 21.7%.

¹² Details regarding unobligated funds from a prior year, if any, are discussed under that program in the Program Discussion and Analysis section.

Home Loan Mortgage Corporation (Freddie Mac), on a mandatory basis, as authorized by the Housing and Economic Recovery Act of 2008.

Likewise, the NMTC Program is not funded through the annual appropriation process. Authorization to allocate New Markets Tax Credits is provided through the Taxpayer Certainty and Disaster Tax Relief Act of 2020 (P.L. 116-260). The CDFI Bond Guarantee Program is also not funded but is authorized by Congress during the annual appropriation process.

Sources of CDFI Fund Funding

(Amounts in Millions)

	FY 2022	FY 2021
Budgetary Appropriations	\$295.0	\$3,270.0
Prior Year Amounts De-obligated,		
Used to Fund Current Year Obligations	\$0.8	\$0.4
Carryover from Prior Year	\$1,964.1	\$8.5
No-Year Funds	\$5.2	\$2.2
Borrowing Authority Used	\$103.0	\$111.4
Total Sources of Funds	\$2,368.1	\$3,392.5

PROGRAM DISCUSSION AND ANALYSIS The Community Development Financial Institutions Fund

The CDFI Fund's Programs

In FY 2022, the CDFI Fund administered ten programs to help CDFIs, CDEs, banks, credit unions, and community development organizations generate economic opportunity by increasing access to financial products and services in low-income communities:

- Bank Enterprise Award Program
- Capital Magnet Fund Program
- CDFI Bond Guarantee Program
- CDFI Equitable Recovery Program
- CDFI Program
- CDFI Rapid Response Program
- Economic Mobility Corps
- Native Initiatives
- New Markets Tax Credit Program
- Small Dollar Loan Program

The CDFI Fund provides awards for each of these programs through a rigorous application process.

Bank Enterprise Award Program

Established in 1994, the BEA Program recognizes and seeks to expand the important role that traditional banks and thrifts play in community development.

How It Works

Purpose

The Bank Enterprise Award Program (BEA Program) provides monetary awards to FDIC-insured banks and thrifts that demonstrate increased investments and support to CDFIs or increased lending, investing, or service-related activities in the most economically distressed communities.

The BEA Program defines "the most economically distressed communities" as those where at least 30% of the residents have incomes below the national poverty level and where the unemployment rate is at least 1.5 times the national unemployment rate. The program targets communities with the greatest needs and generates economic opportunity for those with the least access to financial products and services.

Award Process

The BEA Program is unique among the CDFI Fund's financial award programs in that it makes awards based on qualified investments, loans, and activities that applicants have successfully completed. The CDFI Fund's other awards are based on an applicant's plans and ability to fulfill those plans.

To be eligible for a BEA Program award, an applicant must be an FDIC-insured depository institution and demonstrate that it has increased its Qualified Activities in distressed communities. There are three categories of Qualified Activities:

- CDFI-Related Activities Providing equity investments, grants, equity-like loans, loans, deposits, and/or technical assistance to Certified CDFIs.
- Distressed Community Financing Activities Providing direct lending or investment in the
 form of affordable home mortgages, affordable housing development loans or
 investments, home improvement loans, education loans, small business loans or
 investments, small dollar consumer loans, and commercial real estate development loans
 or investments to residents or businesses located in distressed communities.
- Service Activities Providing access to financial products and services, such as new branches, new automated teller machines, checking accounts, savings accounts, check cashing, financial counseling, or Individual Development Accounts to residents of distressed communities.

The amount of each award is determined by the increases in the Qualified Activities achieved by applicants over a one-year assessment period; the greater the increase, the larger the award. The applicant's CDFI certification status and total asset size are also factored into the award amount.

The CDFI Fund prioritizes awards according to the category of Qualified Activity. Priority is given to CDFI-Related Activities, followed by Distressed Community Financing Activities, and then Service Activities. Prioritizing CDFI-Related Activities encourages applicants to provide low-cost capital and operating support to Certified CDFIs, which strengthens Certified CDFIs and expands their capacity to provide financial products and services to residents and businesses in distressed communities.

A bank or thrift that receives an award is required to reinvest it in BEA Program Qualified Activities. This increases the flow of capital to the most economically distressed communities and accelerates the growth of businesses, the creation of jobs, the development of affordable housing, and the availability of financial services.

Awards Since Inception

Since the inception of the BEA Program in 1994, the CDFI Fund has completed 26 rounds of the program and has awarded nearly \$572 million.

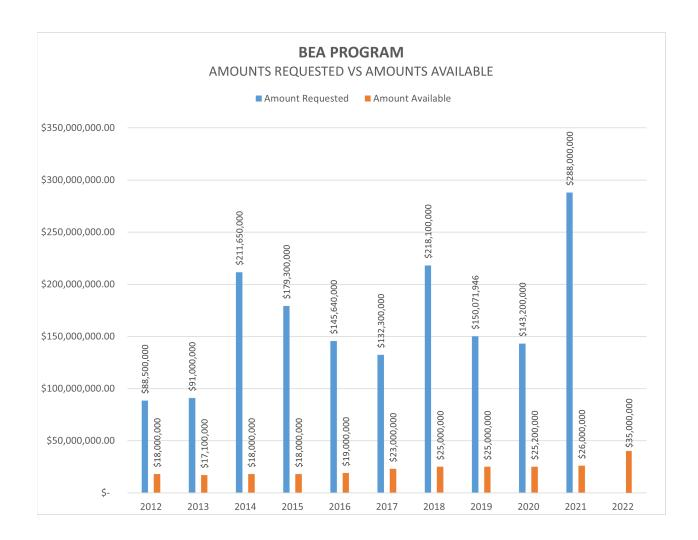
FY 2022 Activities

In FY 2022, the CDFI Fund completed the FY 2021 round of the BEA Program. The round opened on October 13, 2021, and awards were announced on April 6, 2022. The demand for FY 2021 BEA Program awards significantly exceeded the resources available for the round:

- 161 applicants submitted applications requesting more than \$288 million in awards.
- 158 applicants received awards totaling \$26 million.
- The award recipients were located in 23 states and the District of Columbia.

Of the 158 depository institutions awarded funding, 94 committed to investing approximately \$2.94 million, or 11.3% of total FY 2021 appropriated funds, in Persistent Poverty Counties, which exceeds the Congressional mandate of 10%. Persistent Poverty Counties, per Congressional guidance, are those counties that have experienced poverty rates of at least 20% over the past 30 years as measured by the 2011–2015 five-year data series available from the American Community Survey of the U.S. Census Bureau.

The CDFI Fund plans to accept applications for a joint FY 2022 and FY 2023 BEA Program application round in spring 2023.



BEA Program Impact

During the past six rounds of the BEA Program, from FY 2016 through FY 2021, award recipients:

- increased their investments, lending, and technical assistance to Certified CDFIs by \$280.8 million;
- increased their lending and direct investments in distressed communities by more than \$3.2 billion; and
- increased the provision of financial services in distressed communities by \$257.0 million.

During this period, more than 90% of BEA Program award recipients were FDIC-insured depository institutions that were defined as small or intermediate banks according to Federal Financial Institutions Examinations Council Community Reinvestment Act (CRA) Asset Size Thresholds.

Capital Magnet Fund

The Capital Magnet Fund (CMF) was created in 2008 to spur investment in affordable housing and related economic development initiatives that serve low-income families and low-income communities across the nation.

How It Works

Purpose

Congress authorized the creation of the CMF through the Housing and Economic Recovery Act of 2008 (HERA; P.L. 110-289). HERA requires two Government-Sponsored Enterprises (GSEs)— Fannie Mae and Freddie Mac—to set aside for the CMF and the Housing Trust Fund each year an amount equal to 4.2 basis points for every dollar of their unpaid principal balances of total new mortgage purchases, unless otherwise instructed by the Federal Housing Finance Agency (FHFA). Of the amount set aside by Fannie Mae and Freddie Mac each year, 35% is allocated to the CDFI Fund for the CMF.

The purpose of the CMF is to attract private capital for affordable housing and economic development activities in economically distressed areas. CMF award recipients are required to finance and/or to support 10 times the grant amount in eligible project costs.

Award Process

Through the CMF, the CDFI Fund provides competitively awarded grants to organizations that serve the affordable housing needs of low-income communities. To be eligible for a CMF Award, an applicant must be a Certified CDFI or a nonprofit organization with a principal purpose of developing or managing affordable housing.

All applicants must demonstrate that they have been in existence as a legally formed entity for at least three years prior to the funding round application deadline and meet any other eligibility requirements outlined in the Notice of Funds Availability for the round.

CMF award recipients can use their grants to finance affordable housing activities, related economic development activities, and community service facilities. They must use at least 70% of their CMF grants to finance affordable housing and may request to use up to 30% of the funds to finance economic development activities linked to affordable housing. Award recipients use the funds to create a variety of financing tools, such as loan loss reserves, revolving loan funds, risk-sharing loans, and loan guarantees.

The CDFI Fund seeks to ensure that CMF award recipients serve diverse geographic areas, including urban and rural areas as well as multiple states. It also seeks to promote CMF-financed activity in areas of economic distress.

Leveraging is a key component of the CMF. Award recipients are required to leverage their CMF awards at a ratio of at least 10-to-1. Sources of capital leveraged may include loans from banks; program-related investments from foundations; Low Income Housing Tax Credit investments; and funds contributed by the award recipient, state or local governments, or any number of other private or public sources.

The leveraging requirement ensures that more low-income people and low-income communities nationwide have access to affordable housing.

Awards Since Inception

Since the inception of the CMF in 2008, the CDFI Fund has completed seven rounds of the program and has awarded grants totaling nearly \$1.1 billion.

HERA provides the FHFA with the authority to temporarily suspend allocations from Fannie Mae and Freddie Mac upon certain findings. In 2010, the FHFA temporarily suspended these allocations. However, Congress appropriated \$80 million to fund an initial round of the CMF in FY 2010.

In December 2014, the FHFA lifted its suspension of Fannie Mae's and Freddie Mac's allocations and directed them to begin allocating funds for the CMF based on their calendar year (CY) 2015 activity. The FY 2016 CMF round was the first round funded through Fannie Mae's and Freddie Mac's annual allocations, and it was followed by the FY 2017 through FY 2021 program rounds.

FY 2022 Activities

In FY 2022, the CDFI Fund completed the seventh round in the program's history, using the FY 2021 allocation from the GSEs to the CMF.

The CDFI Fund opened the FY 2021 round on September 9, 2021, and announced the awards on June 22, 2022. The demand for CMF awards significantly exceeded the resources available for the round:

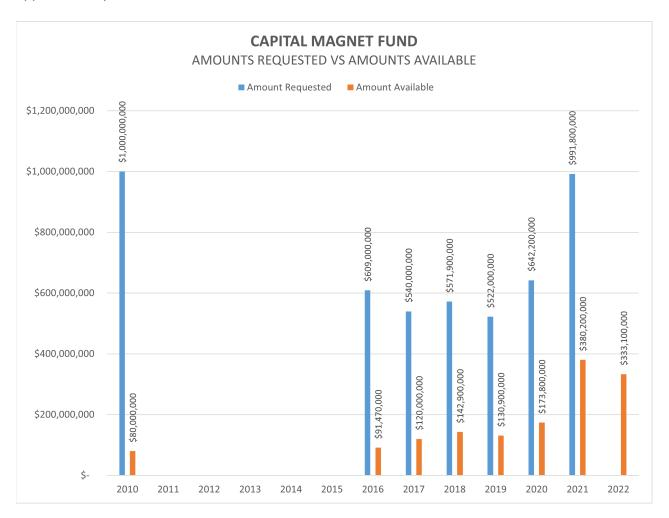
- 146 applicants requested more than \$991.8 million in awards.
- 59 applicants received \$336.4¹³ million in awards.

The 59 FY 2021 award recipients will serve 47 states, the District of Columbia, and Puerto Rico. Based on the award recipients' projections, the FY 2021 will leverage an estimated \$12.4 billion in public and private investment. The award recipients plan to develop more than 41,100 affordable housing units, which includes more than 38,700 rental units and more than 2,400 homeownership units. Of these:

¹³ Of the \$382.7 million received from the CY 2020 GSE allocation, \$336.4 million was awarded in FY 2021 and the remaining unobligated funds roll forward and are available to award in subsequent CMF funding rounds.

- 97% of all housing units will be developed for Low-Income families (80% of the Area Median Income or below);
- 88% of the homeownership units will be developed for Low-Income Families (80% of the Area Median Income or below); and
- 61% of the rental units will be developed for Very Low-Income and Extremely Low-Income families (50% of the Area Median Income or below).

The CDFI Fund anticipates opening the FY 2022 round of the CMF in January 2023, with approximately \$333.1 million available to award.



Capital Magnet Fund Impact

CMF Recipients have two years to commit their CMF Award to specific affordable housing and economic development projects and five years to complete those projects. Based on reporting received by the end of FY 2022¹⁴, to date ¹⁵:

- approximately \$338.9 million of CMF funding has been committed to projects currently under development or under construction that are estimated to generate \$16.8 billion in eligible project costs (leverage plus the CMF Award); and
- \$285.8 million of CMF funding has been fully disbursed to projects that have been completed, generating \$8.1 billion in eligible project costs (leverage plus the CMF Award).

As of the end of FY 2021, projects committed and under development or under construction by FY 2016 - FY 2020 Award Recipients include:

- rental housing commitments totaling \$326.5 million projected to result in over 52,000 eligible units;
- homeownership unit commitments totaling \$7 million projected to result in 181 eligible units; and
- economic development commitments totaling \$5.2 million for 12 facilities, such as community-serving businesses and health care and other community facilities.

As of the end of FY 2021, FY 2016 - FY 2020 Award Recipients have projected that:

- 63% of the housing rental units will be affordable for Very Low-Income and Extremely Low-Income persons (50% of the Area Median Income or below);
- 98% of the homeownership units will be affordable for Low-Income persons (80% of the Area Median Income or below); and

¹⁴ FY 2021 Awards were announced on June 22, 2022. The FY 2021 award recipients did not yet begin reporting during FY 2022.

¹⁵ CMF Impact Data is current as of August 15, 2022.

 76% of units will be located in High Housing Need Areas of Economic Distress¹⁷. 18

These projects are expected to leverage \$16.4 billion, including \$11.9 billion in private capital.

As of the end of FY 2021, projects completed by FY 2016 - FY 2020 award recipients include:

- rental housing disbursements totaling approximately \$246.6 million to finance or support 37,650 eligible units;
- homeownership disbursements totaling \$37.2 million to finance over 5,500 eligible units;
 and
- economic development disbursements totaling \$2.0 million for five facilities, such as community-serving businesses and health care and other community facilities.

These projects have leveraged \$7.9 billion, including \$6.7 billion in private capital.

Award recipients from FY 2016 to FY 2021 reported that:

- 65% of the rental units have been developed for Very Low-Income and Extremely Low-Income persons (50% of the Area Median Income or below);
- 92% of the homeownership units have been affordable for Low-Income persons (80% of the Area Median Income or below); and
- 63% of all units are located in High Housing Need Areas or Areas of Economic Distress.

FY 2010 round projects included:

 13,316 affordable homes—including 11,700 affordable rental homes and 1,616 affordable homeowner-occupied homes—that were completed and maintained their affordability standards; and

¹⁶ A High Housing Need Area is a census tract that either (a) has Very Low-Income renters paying more than half their income for rent, (b) are high poverty neighborhoods with high vacancy, or (c) are Underserved Rural Areas as defined in §1807.104.

¹⁷ An Area of Economic Distress is a census tract: (a) Where at least 20% of households that are Very Low-Income (50% of AMI or below) spend more than half of their income on housing; or (b) that are designated Qualified Opportunity Zones under 26 U.S.C 1400Z–1; or (c) that are Low-Income Housing Tax Credit Qualified Census Tracts; or (d) where greater than 20% of households have incomes below the poverty rate and the rental vacancy rate is at least 10%; or (e) where greater than 20% of the households have incomes below the poverty rate and the homeownership vacancy rate is at least 10%; or (f) are Underserved Rural Areas as defined in the CMF Interim Rule (as amended February 8, 2016; 12 CFR part 1807).

¹⁸ High Housing Need designation is utilized for FY 2016; and Areas of Economic Distress designation for FY 2017-2020.

¹⁹ High Housing Need designation is utilized for FY 2016, and Areas of Economic Distress designation for FY 2017-2020.

• 20 facilities, such as community-serving businesses and health care and other community facilities, were completed.

CDFI Bond Guarantee Program

Enacted through the Small Business Jobs Act of 2010, the Community Development Financial Institutions Bond Guarantee Program (CDFI Bond Guarantee Program) responds to the critical market demand for long-term, low-cost capital that can be used to spur economic growth in low-income communities.

How It Works

Purpose

The CDFI Bond Guarantee Program accelerates the economic revitalization of low-income communities by giving CDFIs access to a significant source of long-term capital.

Unlike other CDFI Fund programs, the CDFI Bond Guarantee Program does not offer grants. Instead, it is a federal credit program, designed to function at no cost to taxpayers. The bonds are debt instruments that must be repaid.

Through the CDFI Bond Guarantee Program, the CDFI Fund enables Qualified Issuers to issue bonds that have maturity dates of up to 29.5 years and are fully guaranteed by the federal government. The Qualified Issuer then sells the bonds to the Federal Financing Bank (FFB)²⁰ and uses the bond proceeds to make long-term loans at affordable rates to CDFIs to finance or refinance new or existing community development projects.

Award Process

To be considered a Qualified Issuer, an organization must:

- be a Certified CDFI or its designee;
- be able to issue bonds and make loans; and
- demonstrate the capacity to perform specialized administrative functions, including loan servicing and financial reporting.

During the application round, a Qualified Issuer applies to the CDFI Fund for authorization to issue bonds on behalf of Eligible CDFIs. Each bond issue is currently required to be a minimum size of \$100 million. CDFIs can borrow long-term capital for large-scale community development projects, including but not limited to the development of small businesses, commercial real

²⁰ The Federal Financing Bank (FFB) is a government corporation under the general supervision and direction of the Secretary of the Treasury. The Congress created FFB in 1973, at the request of the U.S. Department of the Treasury (Treasury). FFB borrows from Treasury and lends to Federal agencies and to private entities that have Federal guarantees.

estate, rental housing units, charter schools, day care or health care centers, owner-occupied homes, and rural infrastructure.

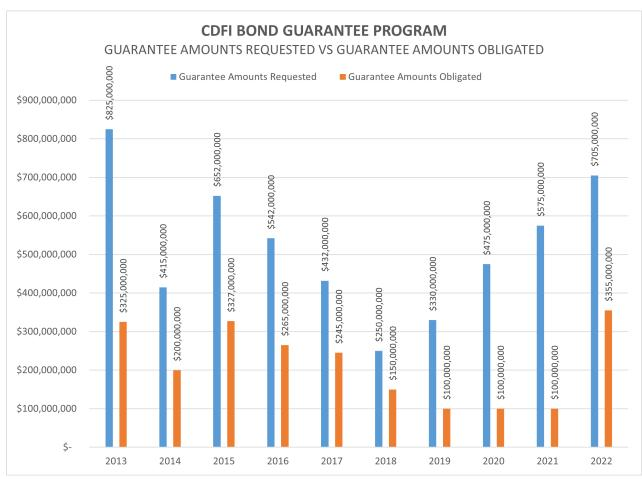
In addition, CDFIs may use the capital to extend credit to other community development borrowers or to refinance existing loans at affordable interest rates.

Awards Since Inception

Since the inception of the CDFI Bond Guarantee Program in 2010, the CDFI Fund has completed ten rounds of the program and has guaranteed more than \$2.1 billion in bonds. CDFIs have up to five years to deploy committed funds. Through September 30, 2022, participating CDFIs have deployed approximately \$1.4 billion in loans and currently have \$1.1 billion in outstanding loan balances with the FFB.

FY 2022 Activities

The FY 2022 round opened on February 25, 2022, with up to \$500 million in bond guarantee authority available to CDFIs. The application period closed on April 26, 2022. A total of \$705 million was requested from the applications received. The CDFI Fund announced the approval of \$355.0 million in bond issuances on September 30, 2022.



CDFI Bond Guarantee Program Impact

The CDFI Bond Guarantee Program has provided long-term, fixed-rate capital for a wide range of projects in low-income urban, rural, and Native communities throughout the nation.

CDFI Bond Guarantee Program Disbursements by Asset Class as of September 30, 2022

Asset Class	Since Inception Disbursements <i>(\$millions)</i>	Proposed Disbursements (\$millions)	Geography (Based on YTD Disbursements)
Charter Schools	\$426.9	\$449.1	AZ, CA, CO, CT, DC, FL, GA, HI, IL, MD, MI, MN,NC, NJ, NM,NV NY, OH, PA
Rental Housing	\$414.3	\$463.3	AL, AZ, CA, DC, FL, GA, IL, KY, LA, MA, MD, MO, MN, NC, NJ, NM, NV, NY, OH, OR, PA, TN, TX, WI, WV, UT
Commercial Real Estate	\$261.8	\$346.9	AZ, CA, IL, LA, MA, NJ, NC, NV, NY, OK, OR, PA ²¹
CDFI to Financing Entity ²²	\$111.7	\$134.1	CT, IL MA, MD, NJ, NM, KY, PA, RI
Healthcare Facilities	\$65.1	\$122.2	CA, DC, IL, KY, NC, NY
Not-for-Profit Organizations	\$61.3	\$117	AZ, CA, FL, KY, MI, NM, NJ, NV, NY, PA, TN
Senior Living and Long Term Care	\$16.4	\$63.1	CA
Small Business	\$42.5	\$61.8	AZ, CO, FL,KY, MA, PA
Daycare Centers	\$12	\$34.5	KY, NY
Totals	\$1,412.0	\$1,792.0	30

²¹ Tribal Communities in NV and OK.

²² Owner Occupied Homes 98.7% and Commercial Real Estate 1.3%.

CDFI Equitable Recovery Program

The CDFI Equitable Recovery Program (CDFI ERP) is a newly launched program that supports Certified CDFIs' lending and investment activities in low- or moderate-income communities disproportionately impacted by the COVID-19 pandemic. The program also enables CDFIs to build capacity by acquiring technology, staff, and other tools necessary to plan and execute the activities under a CDFI ERP award.

How It Works

Purpose

The Consolidated Appropriations Act, 2021 (P.L. 116-260) provided \$1.75 billion to the CDFI Fund to award CDFIs grants to respond to the economic impacts of the COVID-19 pandemic. Awards provided to CDFIs are to expand lending, grant making, and investment activity in low- or moderate-income communities and to borrowers, including minorities, that have significant unmet capital or financial service needs and were disproportionately impacted by the COVID-19 pandemic; and to enable CDFIs to build organizational capacity and acquire technology, staff and other tools necessary to accomplish these activities. The CDFI Fund will be awarding these funds through the newly established CDFI ERP.

Award Process

To be eligible to apply for a CDFI ERP award, an organization must be a Certified CDFI with a history of serving CDFI ERP Eligible Geographies and meet certain financial management criteria. Organizations must be in compliance with all outstanding CDFI awards, allocations, or bond guarantee requirements, and meet set benchmarks for sound programmatic/financial safety.

CDFI ERP Eligible Geographies are those areas that meet at least one of the following two criteria: they are census tracts that have the following three characteristics: (1) severe impact from COVID-19 pandemic; (2) Low- or Moderate- Income Census Tract(s)²³; and (3) are CDFI Investment areas; or they are Native areas.

Areas of consideration include all 50 states, the District of Columbia, Puerto Rico, American Samoa, Guam, Northern Mariana Islands, and the U.S. Virgin Islands.

The CDFI Fund provided an extensive list of guides, two sets of Frequently Asked Questions, and three application webinars to assist applicants in applying for grants under this program.

FY 2022 Activities

The application round for the FY 2022 CDFI ERP opened on June 23, 2022, and closed on September 22, 2022. Following a thorough application review process, the CDFI Fund intends to announce awards in early 2023.

²³ Low- or Moderate- Income Census Tracts have a median income of less than 120% Area Median Income.

CDFI Equitable Recovery Program Impact

The FY 2022 CDFI ERP awards will enable Certified CDFIs to address the economic impacts of the COVID-19 pandemic on Low- and Moderate-income communities. Organizations that receive funds through the CDFI ERP are required to deploy their grants within five years and meet performance and reporting requirements. Because the FY 2022 round of the program application period closed in late September, no award or impact data is available for this report.

CDFI ERP awards will help address economic impacts of the COVID-19 pandemic such as, but not limited to job loss, disruptions in health and mental health care, disruptions in child care, increased housing instability, decreased availability of and increased cost of affordable housing and home ownership financing, exacerbated inaccessibility to broadband services, increase food insufficiency, and disruptions in operations for small businesses, small farms, and nonprofit organizations.

CDFI Program

The Community Development Financial Institutions Program (CDFI Program) was created in 1994. It invests in and builds the capacity of CDFIs, empowering them to grow, to achieve organizational sustainability, and to contribute to the revitalization of their communities.

How It Works

Purpose

The purpose of the CDFI Program is to increase the capacity of CDFIs to serve low-income people and underserved communities. The program has two primary components:

- **Financial Assistance (FA) awards** Monetary awards provided to support the financing activities of CDFIs.
- **Technical Assistance (TA) awards** Grants provided to support the capacity-building activities of CDFIs.

Award Process – Financial Assistance Awards

There are two types of applicants for FA awards: Core (established CDFIs) and SECA (small and emerging CDFIs).

To be eligible for an FA award, an organization must be a Certified CDFI. In addition, an organization must demonstrate that it has the financial and managerial capacity to make a significant impact in the communities it serves. To demonstrate this, it must meet the following four criteria:

- 1. Be able to provide affordable and appropriate financial products and services.
- 2. Be a viable financial institution.
- 3. Be able to use an FA award effectively.
- 4. Have the ability to leverage its awards with non-federal funding.

The primary FA award type is the Base Financial Assistance (Base-FA) award. Base-FA awards of up to \$1.0 million allow CDFIs to sustain and expand their financial products and services. CDFIs may use Base-FA awards for a wide range of purposes—for example, to finance businesses and to develop affordable housing, commercial real estate, and community facilities; to support community-based social service organizations; and to provide mortgages, basic banking services, and financial literacy training to people in underserved communities.

Base-FA awards to Core applicants (except Native CDFIs²⁴) require the award recipient to secure a dollar-for-dollar match of non-federal funds. The form of the matching funds determines the form of the Base-FA award; the match may be in the form of loans, grants, equity investments, secondary capital, and deposits. The match requirement enables CDFIs to multiply the impact of federal investment to meet the demand for affordable financial products in the communities they serve.

Base-FA awards to SECA applicants are made in the form of grants, and although they also include a matching requirement, Congress typically waives this requirement in the annual appropriations.

In addition, the following award types are provided as a supplement to the Base-FA award:

HFFI-FA Awards – In FY 2011, the CDFI Fund launched the Healthy Food Financing
Initiative (HFFI). Through the CDFI Program, it provides Healthy Food Financing InitiativeFinancial Assistance (HFFI-FA) awards to support a wide range of activities that expand
access to healthy foods in low-income communities.

CDFIs that are selected to receive a Base-FA award through the CDFI Program are also eligible to receive an HFFI-FA award. The CDFI must submit a separate application for an HFFI-FA award.

HFFI-FA awards are made in the form of grants and although they include a matching funds requirement, Congress has regularly waived this requirement in its annual appropriations measures.

²⁴ Per the Indian Community Economic Enhancement Act of 2020 (P.L. 116-261), Native CDFIs that apply for Core-FA under the CDFI Program are no longer required to submit Matching Funds.

HFFI-FA awards can be used to make loans and investments and to provide development services that promote and increase access to healthy food options in low-income communities. Award recipients often use the funds to increase retail access to healthy foods, to develop and equip grocery stores, and to strengthen producer-to-consumer relationships.

• **DF-FA Awards** – In FY 2018, the CDFI Fund began making Disability Funds-Financial Assistance (DF-FA) awards to provide technical and financial assistance to CDFIs that fund projects to help individuals with disabilities.

To be eligible for a DF-FA award, a CDFI must be selected to receive a Base-FA award and must submit a separate DF-FA award application.

An applicant must have a demonstrated track record of serving individuals with disabilities, specifically by providing financial products and services and/or development services that have a primary purpose of benefiting individuals with disabilities.

 PPC-FA Awards – The Consolidated Appropriations Act of 2019 and 2020 required that 10% of the funds awarded by the CDFI Fund under the appropriation "shall be used for awards that support investments that serve populations living in persistent poverty counties." Persistent Poverty Counties (PPCs) are defined as counties where 20% or more of the population has lived in poverty over the past 30 years.

To be eligible for a Persistent Poverty County-Financial Assistance (PPC-FA) award, a CDFI must submit a Base-FA award application, indicate in that application its interest in applying for a PPC-FA award, and demonstrate a track record of serving PPCs and the ability to deploy the award in an Eligible Market in a PPC.

Award Process - Technical Assistance Awards

To be eligible for a TA award, an organization must be a Certified or Emerging CDFI. Emerging CDFIs must demonstrate that they can become certified within three years of receiving a TA award.

TA awards of up to \$125,000 are made in the form of grants and do not have a matching funds requirement. Award recipients can use the awards to purchase equipment, to hire consulting or contracting services, to pay salaries and benefits, to train staff or board members, and to support other capacity-building activities.

TA award recipients often use the funds to analyze their target markets, to develop lending policies and procedures, and to build staff lending capacity. More established CDFIs also use TA grants to serve current target markets in new ways or to enhance the efficiency of their operations.

Awards Since Inception

Since the inception of the CDFI Program in 1994, the CDFI Fund has completed 26 rounds of the program and has awarded FA awards and TA awards totaling nearly \$2.9 billion.

In addition, since inception the CDFI Fund has awarded 130 HFFI-FA awards totaling nearly \$246.3 million and 63 DF-FA awards totaling over \$18.2 million.

FY 2022 Activities

The CDFI Fund opened the FY 2022 award round of the CDFI Program on February 11, 2022. The FY 2022 application period closed on April 12, 2022. The CDFI Fund announced the FY 2022 TA awards on September 26, 2022, and expects to announce the FY 2022 FA awards before the end of the first quarter of CY 2023.

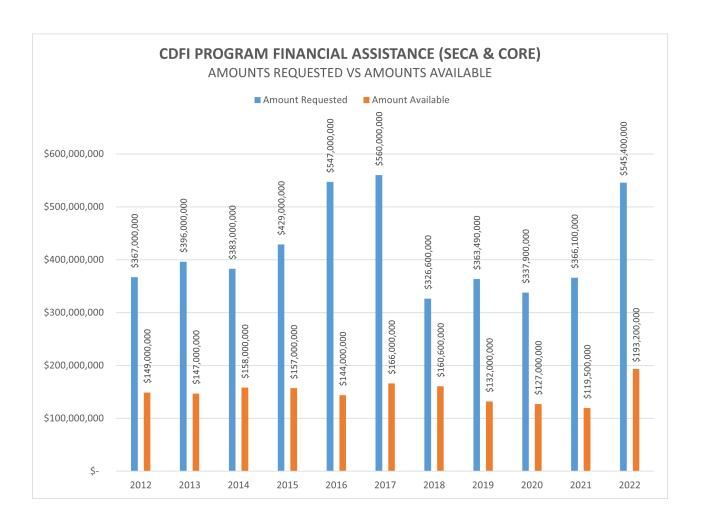
The demand for awards significantly exceeded the resources available for the awards:

- 429 organizations requested \$380.9 million in CDFI Program Base-FA awards.
- 242 organizations requested \$30.1 million in TA awards; 218 organizations received \$27.6 million in TA awards²⁵.

The demand for PPC-FA, DF-FA, and HFFI-FA awards was:

- 222 organizations requested \$65.9 million in PPC-FA awards.
- 19 organizations requested \$9.5 million in DF-FA awards (CDFI Program and NACA Program combined).
- 15 organizations requested \$59 million in HFFI-FA awards (CDFI Program and NACA Program combined).

²⁵ This includes 202 TA awards totaling \$25.2 million under the CDFI Program and 16 TA awards totaling \$2.4 million under the NACA Program.



CDFI Program Impact

In FY 2022, CDFI Program award recipients reported originating loans or investments totaling more than \$38.0 billion, based on their portfolio of activities in 2021. This includes, but is not limited to:

- \$12.2 billion for consumer loans;
- \$9.8 billion for home improvement and home purchase loans;
- \$6.9 billion for business and microenterprise loans; and
- \$3.7 billion for residential real estate transactions.

In addition, recipients financed nearly 54,000 affordable housing units.

The FY 2022 performance results reported in the table below reflect program outcomes and activities for 2021 and are based on information entered into the CDFI Fund's performance reporting system by CDFI Program award recipients.

Annual Performance Report of CDFI Program Award Recipients for FY 2022 (Based on Program Activities Reported in 2021)		
Lending and Investing Activity	<u>Amount</u>	
Amount of Total Loans/Investments Originated	\$38,039,491,227	
Number of Total Loans/Investments Originated	999,586	
Business and Microenterprise Originations	\$6,897,677,160	
Number of Originations	111,795	
Consumer Originations	\$12,209,581,413	
Number of Originations	792,277	
Home Improvement and Home Purchase Originations	\$9,780,829,252	
Number of Originations	70,995	
Residential Real Estate Originations	\$3,719,060,052	
Number of Originations	7,354	
Commercial Real Estate Originations	\$4,199,452,871	
Number of Originations	5,623	
All Other Originations	\$1,232,890,479	
Number of Originations	11,542	
		
Affordable Housing Units Financed	53,836	
Rental Units	50,574	
Owner Units	3,262	

Businesses Financed 101,384

Notes: Consumer loan data for banks and credit unions who are joint CDFI-FA and RRP Award Recipients is included in the table above.

CDFI Program cumulative impact data is reported in the table below for FY 2010 to FY 2022 based on recipients' activities in 2009 to 2021.

Cumulative Performance Report of CDFI Program Award Recipients for FYs 2010 to 2022		
(Based on Program Activities Reported from 2009 to 2021)		
Lending and Investing Activity (includes late reporters not included in FY2021 AFR)	<u>Amount</u>	
Amount of Total Loans/Investments Originated	\$170,635,052,731	
Number of Total Loans/Investments Originated	15,013,654	
Business and Microenterprise Originations	\$31,884,291,524	
Number of Originations	727,614	
Consumer Originations	\$53,771,756,478	
Number of Originations	13,806,160	
Home Improvement and Home Purchase Originations	\$41,422,239,753	
Number of Originations	355,208	
Residential Real Estate Originations	\$18,615,932,465	
Number of Originations	38,911	
Commercial Real Estate Originations	\$19,389,872,591	
Number of Originations	27,456	
All Other Originations	\$5,550,959,920	
Number of Originations	58,305	
Home Improvement and Home Purchase Originations Number of Originations Residential Real Estate Originations Number of Originations Commercial Real Estate Originations Number of Originations All Other Originations	\$41,422,239,753 355,208 \$18,615,932,465 38,911 \$19,389,872,591 27,456 \$5,550,959,920	

Affordable Housing Units Financed	425,910
Rental Units	390,854
Owner Units	35,056
Businesses Financed	584,873

Notes: Consumer loan data for banks and credit unions who are joint CDFI-FA and RRP Award Recipients is included in the table above.

HFFI-FA Program Impact

Since the inception of the HFFI-FA program in 2011, HFFI-FA award recipients have reported healthy food investments totaling more than \$353.8 million. There were retail investments totaling close to \$275.7 million that developed over 3.8 million square feet of new retail space for projects ranging from small green grocers to large supermarkets which served low-income, low-access census tracts. In addition, there were non-retail investments totaling nearly \$78.2 million in projects involving production and distribution, which developed more than 18.3 million square feet of space for eligible healthy food activities. The HFFI Program's cumulative impact is derived from transactional reports by HFFI recipients.

HFFI-FA Program Cumulative Performance Report of Award Recipients for FY 2022		
(Based on Program Activities Reported from 2012 to 2021)		
Amount of Total Loans/Investments Originated	\$353,841,423	
Number of Total Loans/Investments Originated	654	
Number of Projects	457	
Number of Award Recipients Reported	43	
HFFI Retail Investments		
Amount of Retail Loans/Investments	\$275,666,028	
Number of Retail Loans/Investments	366	
HFFI Non-Retail Investments		
Amount of Non-Retail Loans/Investments	\$78,175,395	
Number of Non-Retail Loans/Investments	288	
HFFI Square Footage - Project Level		
Square Footage of New Retail Healthy Food Outlets	3,840,521	

CDFI Rapid Response Program

The CDFI Rapid Response Program (CDFI RRP) was established in FY 2021 to help CDFIs deliver emergency support to distressed and underserved communities suffering from the economic hardships created by the COVID-19 pandemic.

How It Works

Purpose

The Consolidated Appropriations Act, 2021, (P.L. 116-260) provided \$1.25 billion for the CDFI Fund to use to provide grants to enable Certified CDFIs "to support, prepare for, and respond to the economic impact of the coronavirus." The CDFI Fund awarded these grants to Certified CDFIs through the CDFI RRP.

The CDFI RRP differed from the CDFI Fund's other funding programs in two important ways.

First, unlike the CDFI Fund's other programs, the CDFI RRP consisted of a single, short application round. The first and only application round of the CDFI RRP was conducted in FY 2021. Further CDFI RRP application rounds will not be conducted unless Congress provides additional funding for the program.

Second, while the CDFI Fund's other programs are competitive award programs in which the number of organizations that receive awards is far less than the number that applies, the CDFI RRP was a formula-based grant program designed to provide awards to all eligible applicants.

Award Process

All CDFI RRP awards were made in the form of a grant. The minimum grant amount was \$200,000, and the maximum amount was \$1.8 million. The legislation authorizing the program stipulated that at least \$25 million of the more than \$1.2 billion awarded through the program be used to benefit Native Communities.

Only organizations that the CDFI Fund had certified as CDFIs were eligible to apply. An applicant could request the minimum award amount of \$200,000 or up to 150% of its Total Financial Products Closed in an Eligible Market and/or Target Market for its most recent historic fiscal year, whichever was greater.

CDFIs may use CDFI RRP grant funds for five categories of eligible activities supporting the provision of financial products and services: Financial Products, Financial Services, Loan Loss Reserves, Development Services, and Capital Reserves.

In addition, CDFIs may use the greater of \$200,000 or 15% of the grant for seven categories of eligible activities supporting operations: Compensation—Personal Services, Compensation—Fringe Benefits, Professional Service Costs, Travel Costs, Training and Education Costs, Equipment, and Supplies.

CDFIs may use the grants to support a variety of eligible lines of business: Commercial Real Estate, Small Business, Microenterprise, Community Facilities, Consumer Financial Products, Consumer Financial Services, Commercial Financial Services, Commercial Financial Products, Affordable Housing, and Intermediary Lending to Nonprofits and CDFIs.

In conducting the application review process for the CDFI RRP, the CDFI Fund implemented the language of the Consolidated Appropriations Act, 2021, authorizing the CDFI Fund to make grants to CDFIs using "a formula approach that takes into account criteria such as certification status, financial and compliance performance, portfolio and balance sheet strength, a diversity of CDFI business model types, and program capacity."

Awards Since Inception

The FY 2021 round of the CDFI RRP was the first and only round of the program. The CDFI Fund awarded more than \$1.2 billion in grants to 863 organizations.

FY 2022 Activities

There was no CDFI-RRP Funding round during FY 2022. Currently, all CDFI-RRP Recipients are executing the requirements pursuant to their Assistance Agreements and are still actively reporting on their uses of the award as well as their progress toward meeting any applicable Performance Goals.

Program Impact

In FY 2022, CDFI RRP award recipients reported originating loans or investments totaling more than \$14.8 billion, based on their portfolio of activities in 2021. This includes, but is not limited to:

- \$5.5 billion for consumer loans;
- \$3.1 billion for home improvement and home purchase loans;
- \$2.1 billion for business and microenterprise loans; and
- \$1.3 billion for residential real estate transactions.

In addition, recipients financed close to 11,500 affordable housing units.

The FY 2022 performance results reported in the table below reflect program outcomes and activities for 2021 and are based on information entered into the CDFI Fund's performance reporting system by RRP Program Award Recipients.

Annual Performance Report of RRP Program Award Recipier (Based on All Activities Reported by RRP Award Recipients from 6/15/2021 to the er Fiscal Year in 2021)	
Lending and Investing Activity	<u>Amount</u>
Amount of Total Loans/Investments Originated	\$14,832,278,622
Number of Total Loans/Investments Originated	413,604
Business and Microenterprise Originations	\$2,060,798,110
Number of Originations	20,098
Consumer Originations	\$5,548,702,119
Number of Originations	353,479
Home Improvement and Home Purchase Originations	\$3,059,124,796
Number of Originations	24,554
Residential Real Estate Originations	\$1,310,953,925
Number of Originations	5,044
Commercial Real Estate Originations	\$1,804,282,533
Number of Originations	3,702
All Other Originations	\$1,048,417,139
Number of Originations	6,727
Affordable Housing Units Financed	11,438
Rental Units	9,702
Owner Units	1,736

Businesses Financed 19,654

Notes: For RRP reporting, the CDFI Fund required Award Recipients to report their program activities for Year 0 which began on the date of the award announcement (June 15, 2021) and ended on the last day of their respective Fiscal Year 2021. As a result, some RRP reporting periods in Year 0 were 15 days in length while others were closer to six months. Consumer loan data for banks and credit unions who are joint CDFI-FA and RRP Award Recipients is excluded from the table above.

Economic Mobility Corps

The Economic Mobility Corps (EMC) is a joint initiative of the CDFI Fund and AmeriCorps that places full-time national service members in Certified CDFIs to enhance their capacity to provide financial literacy, financial planning, budgeting, saving, and other financial counseling activities. The program launched in FY 2021 and announced its first financial awards in August 2021.

How It Works

Purpose

Providing access to credit and capital in distressed communities requires the presence of a dedicated team with the ability to deliver a wide range of financial education services. EMC is a national service program that provides grants to place AmeriCorps national service members in Certified CDFIs to support their financial education programs.

Grant funding was made available to fund AmeriCorps service members for a two-year term of service. After receiving training in the principles of financial counseling and financial literacy, members help CDFIs promote, market, and deliver a variety of financial counseling and financial planning programs.

Members who work full-time also receive living allowances and are eligible to earn a Segal AmeriCorps Education Award from the National Service Trust, which they can use to pay for higher education expenses or to apply to qualified student loans.

The creation of EMC was initially authorized by the Consolidated Appropriations Act, 2020 (P.L. 116-93), which provided \$2 million in funding to support the first funding round of the program. An additional \$556,416 in funds appropriated to AmeriCorps by the American Rescue Plan Act of 2021 (P. L. 117-2) was used to support the FY 2021 round of the program.

Award Process

An organization is not required to be a Certified CDFI to apply for an EMC award. However, award recipients are required to use their EMC awards to fund the placement of AmeriCorps service members in Certified CDFIs.

Any organization that meets AmeriCorps' State and National Direct Grant program eligibility criteria can apply for an EMC award. These organizations include Certified CDFIs and other

financial institutions as well as Indian Tribes, institutions of higher learning, state and local governments, and nonprofit organizations.

Preference is given to EMC applicants that intend to enroll veterans as AmeriCorps members and applicants that plan to serve rural areas.

An organization can apply to EMC either as a Single-State Applicant, or as a National Direct Applicant if it intends to place AmeriCorps service members at Certified CDFIs in more than one state. Organizations that apply for and receive EMC funds must comply with all AmeriCorps' State and National Direct Program guidelines.

Awards since Inception

The CDFI Fund and AmeriCorps announced the awards for the inaugural round of EMC in August 2021 and awarded more than \$2.5 million in grants to three organizations. The three Certified CDFIs selected for awards were:

- LiftFund Inc., San Antonio, Texas, which was awarded \$113,452 per year to support seven service members;
- Local Initiatives Support Corporation, New York, New York, which was awarded \$992,800 per year to support 61 service members; and
- Neighborhood Housing Services of South Florida Inc., Miami, Florida, which was awarded \$171,956 per year to support 10 service members.

FY 2022 Activities

The CDFI Fund and AmeriCorps opened the FY 2022 application round of EMC on September 24, 2021, and closed the round on January 5, 2022.

The CDFI Fund and AmeriCorps hosted a live webinar to provide CDFIs and other community development organizations with information on EMC and the application process. The webinars took place on October 26, 2021. A recording of this webinar was posted on AmeriCorps' website.

No organizations submitted an application for a FY 2022 EMC award. To prevent the loss of FY 2022 program funding, the CDFI Fund consulted with AmeriCorps to identify an alternative method for deploying these funds, which were provided through the Consolidated Appropriations Act, 2021 (P.L. 116-260) and were only available through September 30, 2022.

The CDFI Fund utilized FY 2022 EMC awards funding to fund the three inaugural EMC FY 2021 award recipients for a third year (totaling \$1,342,118) at the following levels (and accompanying service members supported by the organization's continuation award):

- LiftFund Inc.: \$119,125 supporting seven service members;
- Local Initiatives Support Corporation: \$1,042,440 supporting 61 service members; and

 Neighborhood Housing Services of South Florida, Inc.:\$180,554 supporting 10 service members.

The CDFI Fund also replaced \$556,416 in American Rescue Plan Act (ARP; P.L. 117-2) funds used to support FY 2021 EMC award recipients, with \$556,416 in FY 2022 EMC funds appropriated to the CDFI Fund in the Consolidated Appropriations Act, 2021. In addition, AmeriCorps utilized \$100,000 of the FY 2022 EMC program funds to cover administrative expenses. This brings the total disbursement of CDFI Fund resources for the FY 2022 round of EMC to \$1,998,534.

Program Impact

The FY 2022 funding round of the Economic Mobility Corps awards will enable the three Certified CDFIs that received awards to fund 78 AmeriCorps service members who will support the Certified CDFIs' efforts to provide continuing financial literacy, financial planning, budgeting, saving, and other financial counseling activities in underserved areas.

Because the inaugural round of EMC awards was announced in August 2021, the award recipients have not yet reported about the impact of the awards. The CDFI Fund and AmeriCorps will provide detailed information about the impact of the Economic Mobility Corps when the information becomes available.

Native Initiatives

The Native Initiatives was launched in 2001 to help Native Communities—defined as Native American, Alaska Native, and Native Hawaiian communities—grow by increasing their access to credit, capital, and financial services.

How It Works

Purpose

The origin of the Native Initiatives dates back to the Riegle Act, when Congress mandated, through the CDFI Fund's authorizing statute, a study on lending and investment practices in Native Communities. The CDFI Fund conducted the study from 1999 to 2000 and published the Native American Lending Study in 2001.

The study reported that Native Communities face a number of unique challenges to economic growth, including higher barriers to accessing capital and basic financial services and increased difficulty interacting with private and public sector programs. The study affirmed the importance of developing Native CDFIs—CDFIs that specialize in serving Native Communities—to play a key role in the broader effort to lead Native Communities into the nation's economic mainstream.

The study led to the formation of the CDFI Fund's Native Initiatives. The program's purpose is to generate economic opportunity in Native Communities by supporting the creation and expansion of Native CDFIs through the Native American CDFI Assistance Program (NACA Program).

The NACA Program is similar to the CDFI Program. Like the CDFI Program, it provides Financial Assistance (Base-FA) awards, Healthy Food Financing Initiative-Financial Assistance (HFFI-FA) awards, Persistent Poverty Counties-Financial Assistance (PPC-FA) awards, Disability Funds-Financial Assistance (DF-FA) awards, and Technical Assistance (TA) awards. However, the NACA Program focuses solely on supporting Native CDFIs.

By building and strengthening Native CDFIs, the NACA Program helps these community-based organizations increase access to credit, capital, and financial services in their communities, which in turn creates jobs, develops affordable housing, and provides opportunities for Native American, Alaska Native, and Native Hawaiian people to obtain appropriate financial services and counseling.

Award Process

The NACA Program has similar award components to the CDFI Program, but with an exclusive focus on Native CDFIs. An overview of the award types may be found in the CDFI Program discussion. Details specific to the NACA Program's FA and TA awards are described below.

FA Awards: To be eligible for a Base-FA award through the NACA Program, an organization must be a Certified CDFI. It also must have a Target Market of a Native Community and must ensure that at least 50% of its activities serve Native American, Alaska Native, and/or Native Hawaiian communities.

The Indian Community Economic Enhancement Act of 2020 (P. L. 116–261) permanently waived the Matching Funds requirement for Native American CDFIs, and, as a result, Native American CDFI FA Applicants are not required to provide matching funds.

TA Awards: Three types of organizations are eligible to apply for a TA award through the NACA Program: Certified Native CDFIs, Emerging Native CDFIs, and Sponsoring Entities (organizations primarily serving Native Communities that propose to create a separate Certified CDFI). Emerging Native CDFIs must demonstrate the ability to become a Certified Native CDFI within three years of receiving a TA grant. Sponsoring Entities must demonstrate the ability to create a new entity that will become a Certified Native CDFI within four years of receiving an award.

Awards Since Inception

Since the inception of the NACA Program in 2001, the CDFI Fund has completed 19 rounds of the program and has provided FA and TA awards totaling nearly \$221.8 million, which includes PPC-FA awards totaling more than \$8.2 million.

FY 2022 Activities

The CDFI Fund opened the FY 2022 award round of the NACA Program on February 11, 2022. The application period closed on April 12, 2022. The CDFI Fund announced the FY 2022 TA awards on September 26, 2022, and expects to announce the FY 2022 FA awards before the end of the first quarter of CY 2023.

The demand for awards significantly exceeded the resources available for the awards:

- For the FY 2022 Base-FA awards 29 organizations requested \$25.5 million in NACA Program Base-FA awards.
- For the FY 2022 TA awards 19 organizations requested \$2.7 million in NACA Program TA awards; 16 organizations received more than \$2.3 million.
- For the FY 2022 FA supplemental awards, 15 organizations requested \$4.2 million in NACA PPC-FA awards.

NACA Program Impact

Since the NACA Program was launched in 2001, the CDFI Fund has provided nearly \$221.8 million in FA and TA awards through the program. Those funds have helped build a nationwide network of Certified Native CDFIs:

- In 2001, the number of Certified Native CDFIs totaled 14.
- As of the end of FY 2022, the number of Certified Native CDFIs totaled 64.

The performance results reported by NACA Program award recipients in FY 2022 show that Native CDFIs originated more than 7,000 loans or investments totaling \$211.6 million, based on their portfolio of activities in 2021. This includes \$61.3 million in business and microenterprise loans, \$68.3 million in home improvement and home purchase loans, and \$50.2 million in consumer loans.

The Native Initiatives Program is generating economic opportunity and fostering economic self-determination in Native Communities nationwide. The table below demonstrates the cumulative impact of NACA recipient activities from FY 2010 to FY 2022.

Cumulative Performance Report of NACA Program Award Recipients for FYs 2010 to 2022

(Based on Program Activities Reported from 2009 to 2021)

Lending and Investing Activity (includes late reporters not included in FY2021 AFR)

Amount

Amount of Total Loans/Investments Originated

\$2,072,849,568

Number of Total Loans/Investments Originated	62,244
Business and Microenterprise Originations	\$505,152,818
Number of Originations	4,142
Consumer Originations	\$217,259,222
Number of Originations	46,063
Home Improvement and Home Purchase Originations	\$1,004,557,026
Number of Originations	7,006
Residential Real Estate Originations	\$49,829,921
Number of Originations	231
Commercial Real Estate Originations	\$33,923,029
Number of Originations	104
All Other Originations	\$262,127,552
Number of Originations	4,698
Affordable Housing Units Financed	164
Rental Units	139
Owner Units	25
Businesses Financed	3,346

Notes: Consumer loan data for banks and credit unions who are joint NACA-FA and RRP Award Recipients is included in the table above.

New Markets Tax Credit Program

The New Markets Tax Credit Program (NMTC Program) was established by Congress in 2000 to attract private investment to underserved communities by offering a tax credit to investors.

How It Works

Purpose

One of the most significant obstacles to economic development in low-income communities is the lack of access to private investment capital. The NMTC Program is designed to attract new private investment to qualifying businesses located in Low-Income Communities (generally defined as population census tracts with at least 20% poverty or 80% or less of the median family income) or businesses that are owned by, employ, or serve Targeted Populations.

The NMTC Program attracts private investment by permitting individual and corporate investors to receive a tax credit against their federal income tax in exchange for making Qualified Equity Investments (QEIs) in specialized financial intermediaries called Community Development Entities (CDEs). The credit totals 39% of the original investment amount; the investor claims the credit over a period of seven years.

Congress authorized the NMTC Program under the Community Renewal Tax Relief Act of 2000 (P.L. 106-554), which included \$15 billion in allocation authority for seven years. Since then, the NMTC Program has been reauthorized eight times. Most recently, the Taxpayer Certainty and Disaster Tax Relief Act of 2020 (P.L. 116-260) extended authorization of the program for calendar year (CY) 2021 to CY 2025 with \$5 billion in annual NMTC allocation authority.

Award Process

The CDFI Fund allocates tax credits to Certified CDEs through a competitive application process. If successful, the CDE has five years to offer the tax credits to investors in exchange for QEIs.

A CDE has 12 months to invest "substantially all" of the proceeds from the QEIs into Qualified Low Income Community Investments (QLICIs). The proceeds must be used to make loans or equity investments in qualified businesses or CDEs, to purchase qualifying loans originated by other CDEs, or to provide financial counseling to businesses located in Low-Income Communities.

Awards Since Inception

Since the inception of the NMTC Program in 2000, the CDFI Fund has completed 17 allocation rounds and has made 1,354 awards totaling \$66 billion in tax allocation authority. This includes \$3 billion in Recovery Act Awards and \$1 billion of special allocation authority used for the recovery and redevelopment of the Gulf Opportunity Zone.

FY 2022 Activities

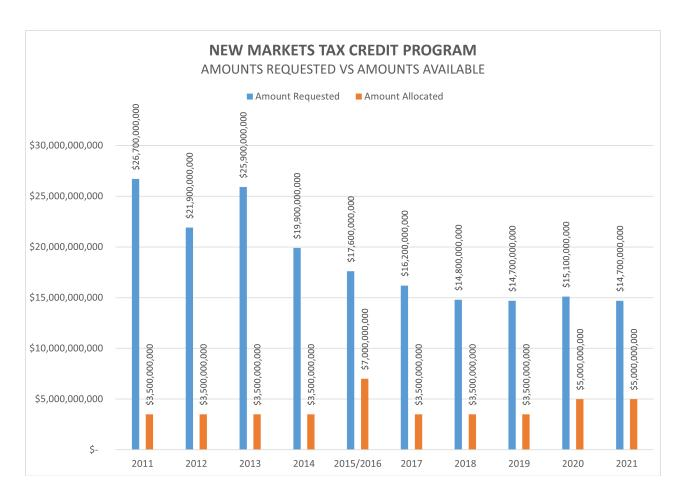
In FY 2022, the CDFI Fund opened the CY 2021 round of the NMTC Program on November 4, 2021, and expects to announce the awards in the first quarter of FY 2023. The demand for NMTC allocation authority significantly exceeded the tax credits available during the round:

- 199 CDEs submitted applications requesting \$14.7 billion in tax credit allocation authority.
- At least \$5 billion in tax credit allocation authority is expected to be awarded.

The CDFI Fund anticipates opening the CY 2022 round of the NMTC Program in November 2022 and announcing CY 2022 allocation awards in fall 2023.

The CDFI Fund also launched its NMTC Native Initiative, which included selecting a contractor to assist in efforts to increase NMTC investment in Federal Indian Reservations, Off-Reservation Trust Lands, Hawaiian Home Lands, and Alaska Native Village Statistical Areas, collectively referred to as NMTC Native Areas.

The contractor will research and analyze NMTC investments in NMTC Native Areas and review existing community and economic development research related to NMTC Native Areas. This research will include the administration of a survey to participants in past NMTC investments in NMTC Native Areas. The research and survey findings will be used to develop a Self-Assessment Guide, case studies, and training materials for technical workshops. The technical workshops will be targeted to CDEs that are Native owned or controlled, Native CDFIs, and other tribal entities that focus on investing in NMTC Native Areas.



NMTC Program Impact

The CDFI Fund has awarded a total of \$66 billion to CDEs through the NMTC Program. As of September 30, 2022, allocation recipients had reported raising QEIs totaling more than \$63.6 billion.

In FY 2022, allocation recipients reported making more than \$3.4 billion in loans and investments in QLICIs, as shown in the table below. In addition, these investments are estimated to have created 7,882 jobs and funded 18,658 construction-related jobs.

Of these investments, 24.2% of the dollars invested were invested in "real estate Qualified Active Low Income Community Businesses (QALICBs)" (i.e., businesses that develop or lease real property for use by others), 75.3% of the dollars were invested in "non-real estate QALICBs" (i.e., operating businesses) in low-income communities, and the remaining investments were direct investments into other CDEs. Since the inception of the NMTC Program, recipients of allocations have reported making more than \$62.9 billion in cumulative qualified low-income community investments, which have created 344,877 jobs and more than 512,219 construction jobs.

FY 2022 Annual & Cumulative Performance Report of NMTC Program Allocation Recipients			
	Annual Performance (Based on Program Activities Reported in 2021)	Cumulative Performance (Based on Program Activities Reported in 2003 to 2021)	
Total Qualified Low-Income Community Investments (QLICI)	\$ 3,477,904,043	\$62,933,274,056	
Number of QLICI (TOTAL)	1,075	18,761	
Real Estate Activity	\$840,542,040	\$27,850,198,405	
Number of QLICI (RE)	274	7,400	
Non-Real Estate Activity	\$2,618,749,458	\$34,145,282,687	
Number of QLICI (NRE)	791	11,081	
Loans/Investments Made to Other CDEs	\$18,612,545	\$937,792,964	
Number of QLICI (CDE)	10	280	
Percent in Distressed Area	79.0%	77.9%	
Jobs at Reporting Period End	7,882	344,877	

Projected Construction Jobs	18,658	512,219
Affordable Housing Units Financed	451	17,131
Owner Units	183	6,853
Rental Units	268	10,278
Square Feet of Commercial Real Estate	13,879,031	238,944,896
Office	3,180,998	93,836,931
Retail	1,079,969	67,745,492
Manufacturing	9,618,064	77,362,473
Businesses Financed	576	10,800
Financial Counseling and Other Services		
Total Investments	438,252	5,505,447
Number of Businesses Served	21,445	130,3658

The NMTC Program catalyzes investment where investment is needed most. Over 79% of NMTC investments reported in FY 2022 have been made in highly distressed areas. NMTC investments are helping these communities with low median incomes and high rates of unemployment transform into places of opportunity.

Small Dollar Loan Program

The Small Dollar Loan Program (SDL Program) helps Certified CDFIs address the issue of expanding consumer access to mainstream financial institutions and provides alternatives to high-cost small dollar loans that are prevalent in low-income communities. The program also helps unbanked and underbanked populations build credit and access the mainstream financial system.

How It Works

Purpose

The SDL Program was authorized by the Dodd-Frank Wall Street Reform and Consumer Protection Act of 2010 (P.L. 111-203). The CDFI Fund awarded \$11.4 million during the FY 2022 funding round. The awarded amount includes \$8.5 million that the CDFI Fund received to support

the SDL Program under the Consolidated Appropriations Act, 2022 (P.L. 117-103) and \$2.9 million that is carryover funding from the FY 2021 appropriation.

The SDL Program provides grants to help Certified CDFIs offer fair and affordable small dollar loan programs in communities that are underserved by mainstream financial institutions. The SDL Program statute stipulates that these grants can be used only to support programs offering small dollar consumer loans that:

- are made in amounts that do not exceed \$2,500;
- are repaid in installments;
- have no prepayment penalty;
- report the loan payments to at least one of the consumer reporting agencies that compile and maintain files on consumers on a nationwide basis; and
- are underwritten with standards that consider the consumer's ability to repay.

The SDL Program not only provides safe alternatives to high-cost small dollar loans, but also helps unbanked and underbanked borrowers build credit and enter the mainstream financial system by reporting their loan activity to the credit bureaus.

Award Process

Through the SDL Program, the CDFI Fund provides two types of funding to Certified CDFIs:

- **1. Grants for Loan Loss Reserves (LLRs)** to enable Certified CDFIs to establish a loan loss reserve fund to cover losses on establishing or maintaining a small dollar loan program.
- 2. Grants for Technical Assistance (TA) to support a variety of activities to enable Certified CDFIs to establish and maintain a small dollar loan program. The seven categories of eligible activities are: Compensation—Personal Services, Professional Service Costs, Travel Costs, Training and Education Costs, Equipment, Supplies, and Development Services.

Grant recipients cannot use SDL Program awards to provide direct loans to consumers.

Eligible applicants may request up to \$150,000 for TA awards, \$350,000 for LLR awards, and up to a total of \$500,000 for a combination of TA and LLR awards.

Three types of applicants are eligible to apply for SDL Program grants:

Certified CDFIs:

- Partnerships between a Certified CDFI and any Federally Insured Depository Institution with a primary mission to serve targeted Investment Areas; and
- Partnerships between two or more Certified CDFIs.

All organizations that receive funds through the SDL Program are required to meet various performance goals and measures within three years after the grants are announced and to report each year on how they used the funds.

Awards Since Inception

Since the inaugural funding round of the SDL Program in 2021, the CDFI Fund has completed two funding rounds and awarded more than \$22.2 million in grants to 118 organizations.

FY 2022 Activities

The CDFI Fund opened the funding round of the SDL Program on May 16, 2022. The round closed on July 15, 2022.

Up to \$11.4 million in funding was available through the FY 2022 round of the SDL Program. The CDFI Fund reported that 92 organizations headquartered in 36 states, the District of Columbia, and Puerto Rico submitted applications requesting \$32.1 million in funding—nearly three times the amount of funding available.

On September 27, 2022, the CDFI Fund announced that it had awarded grants totaling more than \$11.4 million to 66 Certified CDFIs headquartered in 23 states, the District of Columbia, Guam, and Puerto Rico through the FY 2022 round of the SDL Program. Three types of Certified CDFIs received awards:

- 34 credit unions received awards totaling \$6.6 million
- 22 loan funds received awards totaling \$2.8 million; and
- 10 banks or bank holding companies received awards totaling \$2.0 million.

These award recipients included thirteen minority depository institutions that received \$2.9 million in awards.

Of the 66 SDL Program awards made, 17 awards totaling nearly \$3.7 million—or 32.8% of the total funds awarded—were made to CDFIs with headquarters located in Persistent Poverty Counties, which exceeds the Congressional mandate of 10%.



Program Impact

The FY 2022 Small Dollar Loan Program awards will enable 66 Certified CDFIs to increase their capacity to provide fair and affordable loans in their communities and to help unbanked and underbanked borrowers build their credit.

Organizations that receive funds through the SDL Program are required to deploy their grants within three years and to report each year on how they have used the funds. FY 2021 and FY 2022 award recipients have not begun to report to the CDFI Fund about the impact of the grants. The CDFI Fund will release that information when it becomes available.

ADMINISTRATIVE DISCUSSION AND ANALYSIS The Community Development Financial Institutions Fund

Initiatives to Maximize Performance

In addition to administering the nine programs discussed above, the CDFI Fund in FY 2022 continued four key administrative initiatives to maximize its performance, efficiency, and program results:

- 1. Development of revised CDFI Certification Application and related data collection devices.
- 2. Ongoing maintenance and enhancement of the Awards Management Information System (AMIS).
- 3. Ongoing maintenance and enhancement of the CDFI Program Assessment and Risk Management Framework (ARM Framework).
- 4. Enhancement of compliance monitoring and evaluation.

Development of Revised CDFI Certification Application and Data Collection Devices

The criteria and measurements for certifying organizations as CDFIs have not been updated since the CDFI Fund was established in 1994. During this time, the CDFI industry has grown and evolved. To ensure that certification criteria support the growth and reach of CDFIs, minimize regulatory burden, and foster a diversity of CDFI types, the CDFI Fund began reviewing its CDFI Certification policies and tests applied to organizations seeking to become recognized as CDFIs in 2016.

In May 2020, the CDFI Fund released for public comment proposed revisions to the CDFI Certification Application. The changes proposed to the CDFI Certification Application embody work the CDFI Fund began in 2016 reviewing CDFI Certification practices. Comments were due to the CDFI Fund on November 5, 2020, and the Fund received over 500 individual comments. After intense review of the comments, the final version of the CDFI Certification Application will be published under the OMB 30-day public comment period in the fall of 2022.

To coincide with the revisions outlined in the CDFI Certification Application, the CDFI Fund has also proposed changes to the Annual Certification and Data Collection Report (ACR), which Certified CDFIs are required to submit annually to verify that they continue to meet CDFI Certification requirements. The proposed revisions to the ACR align with the changes CDFI Fund is proposing to the CDFI Certification Application. This will ensure that existing CDFIs are held to the same review criteria as newly certified CDFIs.

In addition, the CDFI Fund initially proposed the introduction of a new Certification Transaction Level Report (CTLR) for Certified CDFIs that are not current CDFI Program or NACA Program FA Recipients to better track their target market activity. Based in part on the comments received during the public comment period, the CDFI Fund will instead utilize with a few changes the current Transaction Level Report (TLR) used by CDFI Program and NACA Program FA Recipients to examine the degree to which all organizations are serving distressed and underserved populations. The modified TLR will create a more data-driven, quantitative evaluation of Certified CDFIs and CDFI Certification Applicants' target market activity, and automate key processes.

Supporting the changes to the certification policies and collection of transaction level data, the CDFI Fund will publish a list of pre-approved Target Market assessment methodologies that Applicants and Certified CDFIs may use to demonstrate that they are serving their identified Target Market(s) (e.g., Investment Area [IA], Low Income Targeted Population [LITP], or Other Targeted Population [OTP]). Providing pre-approved assessment methodologies will increase transparency and reduce burden.

Together, these three collection devices—the CDFI Certification Application, ACR, and TLR—will provide the CDFI Fund the ability to better track, measure, and adapt to the ever-evolving CDFI universe. The combined information collected will allow the CDFI Fund to paint a more complete picture of the impact and activity of Certified CDFIs. Having a greater sense of the CDFI industry will help the CDFI Fund to not only build awareness, but also illustrate and evaluate the comprehensive effects of CDFIs in distressed communities. In addition, the Fund will be able to better assess and target financing gaps and needs, and attract new sources of capital to the CDFI industry.

Maintenance and Enhancement of AMIS

To optimize the quality of its data, decision-making, user experience, and delivery of program resources, the CDFI Fund developed AMIS. This cloud-based, enterprise-wide business platform supports all CDFI Fund programs through each phase of a program's life cycle, including certification, program awards and allocations, data analysis, compliance, and reporting.

Since the launch of AMIS in 2015, the CDFI Fund has integrated the CDFI Program, NACA Program, BEA Program, NMTC Program, CMF, SDL Program, the CDFI RRP, and the CDFI Bond Guarantee Program Qualified Issuer and Guarantee applications into AMIS. The CDFI Fund has also built award recipient compliance and performance reporting into the AMIS platform. AMIS also supports the Annual Certification and Data Collection Report that Certified CDFIs are required to submit to maintain their certification status.

Maintenance and Enhancement of the ARM Framework

The multi-year contractor Task Order for the development of the ARM tools in AMIS wrapped up in October 2021. Version 1.0 of the ARM tools is considered complete with various business units working to integrate the tools into their processes during the remainder of FY22.

The ARM Framework is a suite of six tools the CDFI Fund is using to assess the financial and programmatic risk of CDFI Program applicants and award recipients. The Framework aims to enhance data-driven decision-making and to mitigate post-award compliance reporting risks. ARM tools include:

- The CDFI and NACA Program Application Assessment Tool: Provides the functionality to assess and evaluate the organizational risk of CDFI and NACA Financial Assistance awards program applicants' financial portfolio and management capabilities.
- The Certification Assessment Tool: Provides the functionality to support the application review process for new CDFI certification applicants and to monitor the maintenance of CDFI certification status.
- The Compliance Assessment/Noncompliance Score Card: Measures the risk of noncompliance or default for both regulated and unregulated CDFIs that have received
 awards by using three metrics to rate and score the risk. The three factors are based on
 the award recipients' compliance with reporting requirements, Performance Goals and
 Measures as specified in its Assistance Agreement (including a safety and soundness
 check), and technical issues.
- The CDFI Industry Data Analysis Reporting Tool: Integrates internal CDFI Fund data from applicants' data and award recipients' transactional and organizational data reports.
 These data are used to generate analytical tables and graphical data visualizations to evaluate how the applicants' proposed business plans and activities may address market gaps for distressed communities and underserved populations.
- The Macroeconomic Risk Tool: Analyzes macroeconomic factors and external data derived from authoritative public sources to assess markets served or to be served in the certification application and CDFI Fund programs' review processes.
- The Direct Loan Component/Portfolio Monitoring Tool: Provides the functionality to
 assess CDFI recipients' financial risk if they are awarded a direct loan as a match. The tool
 also monitors risk within the portfolio and award recipient loan performance for CDFIs
 consistent with Treasury's credit risk measures for CDFIs and Office of Management and
 Budget Circular A-129 on Policies for Federal Credit Programs and Non-Tax Receivables.

In FY 2023, the CDFI Fund will commence work regarding additional enhancements to the tools, including external data updates and any changes resulting from the implementation of the new Certification Application, as well as revised ACR and TLR.

Enhancement of Compliance Monitoring and Evaluation

Compliance monitoring is an essential part of the CDFI Fund's operations. The CDFI Fund recognizes the importance of ensuring that each dollar of appropriations it receives is used in ways that advance the public interest and support the CDFI Fund's mission. The CDFI Fund also ensures our award recipients and allocatees are adhering to the terms and conditions outlined in their agreements.

In FY 2022, the CDFI Fund continued its multi-year effort to enhance monitoring using risk-based strategies. It also continued to invest time and attention to examining core compliance monitoring processes for the CDFI Program, CDFI RRP, NACA Program, NMTC Program, BEA Program, SDL Program, and CMF Program. It also developed the compliance monitoring process for the previously funded CDFI ERP. Although not all of these developments and enhancements will be visible to the public, they continue to improve the experience of our Award Recipients and Allocatees, while allowing the compliance staff to focus more on compliance analysis.

The CDFI Fund also continued to work with the Department of the Treasury's Office of Civil Rights and Diversity to develop and implement a plan to monitor Award Applicants' and Recipient's compliance with the Treasury regulations implementing Title VI of the Civil Rights Act (Title VI), set forth in 31 CFR Part 22.

Status of Financial Management

This section includes a description of the CDFI Fund's financial management system, a summary of the results of the FY 2022 financial statement audit, a summary of the financial management initiatives of the CDFI Fund during FY 2022, and a discussion of the CDFI Fund's financial position and results of operations during the fiscal year.

Description of the CDFI Fund's Financial Management System

The CDFI Fund contracts for accounting services through a franchise agreement with the Bureau of the Fiscal Service (Fiscal) in Parkersburg, West Virginia. While Fiscal maintains the accounting system relating to the CDFI Fund's transactions, the CDFI Fund is responsible for the generation of all source documents and the accuracy of all accounting information.

The CDFI Fund's financial management system includes the disbursement transactions maintained by Fiscal in the accounting system, as well as records maintained and procedures performed by the CDFI Fund's financial management staff in Treasury's Office of the Deputy Chief Financial Officer (DCFO). The CDFI Fund's Financial Manager and Treasury's DCFO are responsible for the administrative control of its funds, budget formulation and execution, and review and analysis of financial information.

Results of FY 2022 Financial Statement Audit

The FY 2022 audit of the CDFI Fund's financial statements resulted in an unmodified opinion.

FY 2022 Financial Management Oversight

Improper Payments Elimination and Recovery Improvement Act of 2012 (IPERIA)

Our FY 2022 Payment Integrity reporting includes information required by the *Improper Payments Information Act of 2002* (IPIA), as amended by *Improper Payments Eliminations and Recovery Act of* 2010 (IPERA) and *Improper Payments Elimination and Recovery Improvement Act of 2012* (IPERIA), Executive Order 13520, *Reducing Improper Payments and Eliminating Waste in the Federal Government*, Appendix C to OMB Circular A-123, *Requirements for Payment Integrity Improvement* and OMB Circular A-136, *Financial Reporting Requirements*. During FY 2022, the CDFI Fund performed risk assessments and a payment recapture audit in accordance with the Treasury IPERIA Guidance and Implementation plan.

Management Responsibilities

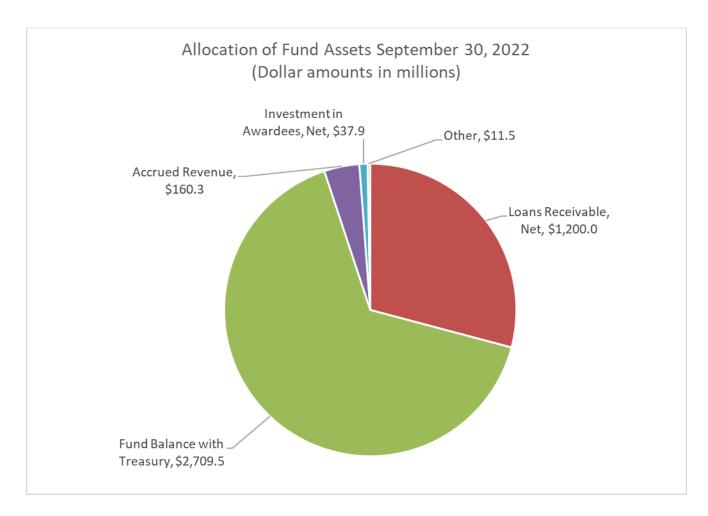
CDFI Fund management is responsible for the fair presentation of information contained in the principal financial statements in conformity with generally accepted accounting principles (GAAP) in the United States of America. Management is also responsible for the fair presentation of the CDFI Fund's performance measures in accordance with the Office of Management and Budget requirements. The quality of the CDFI Fund's internal control structure rests with management, as does the responsibility for identification of and compliance with applicable laws and regulations.

Analysis of Financial Position and Results of Operations

Summarized Financial Data (Dollar amounts in millions)

	FY 2022	FY 2021	Increase / (Decrease)
Total Assets	\$4,119.2	\$4,243.3	(\$124.1)
Total Liabilities	\$1,257.1	\$1,318.4	(\$61.3)
Total Net Position	\$2,862.1	\$2,924.9	(\$62.8)
Total Revenue and Financing Sources	\$649.0	\$1,823.9	(\$1,174.9)
Total Expenses	\$645.1	\$1,530.4	(\$885.3)
Net Income	\$3.9	\$293.5	(\$289.6)

Allocation of Fund Assets September 30, 2022



Assets

The decrease in assets of \$124.1 million during the year was primarily attributable to the following activities: Fund Balance with Treasury (FBwT) increased \$92.7 million mainly due to an increase in the restricted FBwT offset by a decrease in the obligated FBwT; loans receivable decreased \$59.2 million due to prepayments of loans in the CDFI Bond Guarantee Program (CDFI BGP) offset by new loans issued in FY 2022 in the CDFI BGP and the CDFI FA Program; Investments-Nonvoting Equity Securities, at Fair Value, decreased by \$7.8 million due to net unrealized losses; Accrued Revenue decreased by \$150.2 million due to the accrual of the FY 2022 portion of GSE fees owed to the CDFI Fund (this accrual will be paid in FY 2022 to fund the Capital Magnet Fund (CMF)).

Fund Balance with Treasury

The FBwT reflects a \$92.7 million increase. The increase is mainly attributable to an increase of \$163.1 million due to a larger amount of the Government Sponsored Enterprise (GSE) fees, restricted funds, being received in FY 2022, net of funds disbursed compared to the prior year. Restricted funds from Special and Trust Funds relate to the CMF and are used to carry out competitive award grants to CDFIs and qualified Non-Profit Housing Organizations. A decrease of \$89.7 million is due to appropriated funds that have been committed, but not yet disbursed being less in FY 2022 than FY 2021.

Loans Receivable, Net

Loans receivable is increased when loan awards (under the CDFI, Native Initiatives (NACA) and CDFI BGP programs) are disbursed and decreased for loan repayments and loan write-offs. During FY 2022, net loans decreased by \$59.2 million resulting from new loans of \$77.1 million offset by CDFI BGP and direct loan principal repayments from recipients of \$136.9 million and an increase due to the change in Allowance for Doubtful Accounts of \$.6 million.

Investments

The CDFI Fund currently holds two types of investments with net balances as follows:

- Non-voting equity securities \$37.1 million
- Limited partnerships \$0.9 million

The primary source of financial data used for the majority of assessments is the most recent audited financial statements of the investees. These assessments determine whether any other—than—temporary impairments should be recognized. Zero investments were determined to be other-than-temporarily impaired at September 30, 2022. Two non-voting equity security investments had a net downward adjustment for observable price changes totaling \$7.8 million at September 30, 2022.

Accrued Revenue

Accrued revenue reflects a \$150.2 million decrease in projected collections of GSE fees due to a decrease in new business purchases for the GSEs.

Liabilities

The decrease in liabilities of \$61.3 million during the year was primarily attributable to a decrease in debt of \$53.8 million and a decrease in awards payable of \$7.4 million.

Debt

During FY 2022, the CDFI Fund borrowed from FFB and Treasury \$80.1 million to issue new loans, \$16.7 million to fund a downward subsidy re-estimate, and \$6.2 million to meet annual interest payments to Treasury at interest rates ranging from 1.356% to 5.5%, depending on

maturity dates and/or risk categories. The CDFI Fund's debt was reduced by repayments of CDFI BGP principal, upward subsidy reestimates, repayments of Direct Loan debt, and repayments of prior year cash balances brought forward to Treasury totaling \$156.8 million. Principal repayments collected from recipient's loans during the year are used to repay the Treasury borrowings; therefore, amounts collected and repaid to Treasury each year will vary.

Awards Payable

The decrease in awards payable of \$7.4 million is a result of no payables being accrued at September 30, 2022.

Net Position

Net position decreased during the year by \$62.8 million. Net position will change during the year as a result of the following: 1) the difference between appropriations received (net of appropriations for subsidy reestimate, appropriations cancelled, and subsidy adjustment) and appropriations used; and 2) net income. During FY 2022, appropriations received was \$292.1 million. Appropriations used was \$358.8 million resulting in a decrease in unexpended appropriations of \$66.7 million. Net position was increased by net income of \$3.9 million. Net income of \$14.2 million is attributable to GSE fees collected, accrued, and expensed. The CDFI Fund collected and accrued \$248.1 million and expensed \$233.9 million. The Cumulative Results of Operations – Capital Magnet Fund is composed entirely of restricted funds. Under federal statute, these funds have been specifically identified and are only designated for activities, benefits, or purposes of the CMF. A net loss of \$7.9 million is attributable to a net unrealized loss in non-voting equity securities due to a net downward adjustments for observable price changes.

Revenue and Financing Sources

One source of revenue and financing for the CDFI Fund is the annual appropriation used to fund expenses ("appropriations" as reflected in the Statements of Operations and Changes in Net Position). The second source is the GSE fees accrued and collected to support the CMF. The fees collected are subsequently disbursed and reported as an expense.

Revenue and Financing Sources (Dollar amounts in millions)

\$1,823.9 \$2,000 \$1,800 \$1,600 \$1,400 \$1,200 \$1,000 \$649.0 \$615.3 \$800 \$462.0 \$437.7 \$600 \$357.3 \$400 \$200 \$0 2017 2018 2019 2020 2021 2022 Fiscal Year

Revenue and Financing Sources include appropriations, GSE fees, interest income, and other revenue

Expenses

The change in the CDFI Fund's operating expenses, during FY 2022 consisted of the following:

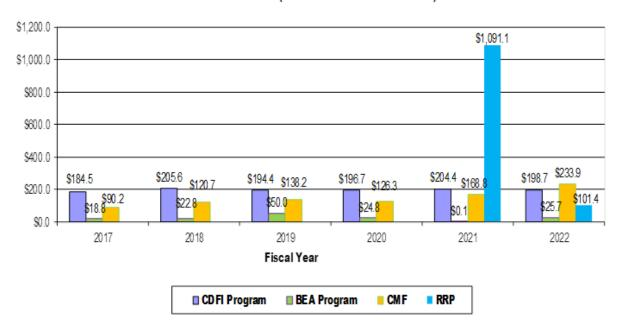
Comparison of Operating Expenses Excluding Administrative Expenses Paid by Others Fiscal Years 2022 and 2021 (Dollar amounts in millions)

	FY 2022	FY 2021	Increase/(Decrease)
Award Expenses	\$559.7	\$1,464.4	(\$904.7)
Administrative Expenses	\$32.9	\$31.1	\$1.8
Bad Debt Expense	(\$0.6)	(\$2.5)	\$1.9
Total Operating Expenses	\$592.0	\$1,493.0	(\$901.0)

Award Expenses

Award expenses decreased during the year by \$904.7 million due to the following activities: RRP award expenses decreased \$989.7 million and CDFI Program award expenses decreased \$5.7 million; offset by an increase in CMF award expense of \$65.1 million and an increase in BEA award expenses of \$25.6 million. The change in award expenses decreased significantly mainly due to the RRP awards, which was a new program in FY 2021 and the majority of the award funding was expensed in FY 2021. The CDFI Program award expense decrease was due to fewer payments being disbursed in FY 2022 than FY 2021. The change in CMF Program award expenses was due to an increase in the total amount of award funding year over year, which resulted in more payments being disbursed in FY 2022 than in FY 2021. The BEA Program award expenses increased because the 2021 funding round was awarded and disbursed in FY 2022, not in FY 2021.

Award Expenses (Award amounts in millions)



Administrative Expenses

Administrative expenses increased by \$1.8 million during FY 2022 mainly due to the following activities: personnel compensation and benefits expense increased \$1.9 million, contractual services with other agencies expense increased \$1.4 million; offset by a \$2.7 million decrease in contractual services with external parties expense. Included in the FY 2022 administrative expenses are expenses related to the Economic Mobility Corps (EMC) resulting in an increase of \$0.7 million as there was no expense activity for EMC in FY 2021.

Bad Debt Expense

Bad debt expense increased by \$1.9 million as a result of a reduction to the bad debt allowance in being less in FY 2022 than in FY 2021. In addition to the loans issued under the CDFI FA Program, the Secretary of the Treasury issues guarantees for the full amount of bond issuances to support CDFI BGP loans. The CDFI Fund does not bear any CDFI BGP loan defaults and, therefore, no allowance is recognized.

Net Income

The amount of appropriations used (the largest component of the CDFI Fund's revenue) is, with certain adjustments, equal to the amount of operating expenses for the year. The two exceptions are for the GSE fees collected, accrued, and expensed, as well as any gains or losses related to investments. Accordingly, the excess (shortage) will consist of the amount by

which revenue and financing sources, other than appropriations used, exceeds expenses. For FY 2022, other expenses totaled \$52.0 million, consisting of interest expense for Treasury borrowings of \$40.1 million and an unrealized loss on investments of \$11.9 million. Interest and dividend income totaled \$35.6 million.

Independent Auditors' Report



KPMG LLP Suite 12000 1801 K Street, NW Washington, DC 20006

Independent Auditors' Report

Deputy Inspector General, U.S. Department of the Treasury Director, Community Development Financial Institutions Fund:

Report on the Audit of the Financial Statements

Opinion

We have audited the financial statements of the Community Development Financial Institutions Fund (CDFI Fund), which comprise the statements of financial position as of September 30, 2022 and 2021, and the related statements of operations and changes in net position, and cash flows for the years then ended, and the related notes to the financial statements.

In our opinion, the accompanying financial statements present fairly, in all material respects, the financial position of the Community Development Financial Institutions Fund as of September 30, 2022 and 2021, and the results of its operations and its cash flows for the years then ended in accordance with U.S. generally accepted accounting principles.

Basis for Opinion

We conducted our audits in accordance with auditing standards generally accepted in the United States of America (GAAS), the standards applicable to financial audits contained in *Government Auditing Standards*, issued by the Comptroller General of the United States, and Office of Management and Budget (OMB) Bulletin No. 22-01, *Audit Requirements for Federal Financial Statements*. Our responsibilities under those standards and OMB Bulletin No. 22-01 are further described in the Auditors' Responsibilities for the Audit of the Financial Statements section of our report. We are required to be independent of the CDFI Fund and to meet our other ethical responsibilities, in accordance with the relevant ethical requirements relating to our audits. We believe that the audit evidence we have obtained is sufficient and appropriate to provide a basis for our audit opinion.

Other Matter - Interactive Data

Management has elected to reference to information on websites or other forms of interactive data outside the Agency Financial Report to provide additional information for the users of its financial statements. Such information is not a required part of the financial statements. The information on these websites or the other interactive data has not been subjected to any of our auditing procedures, and accordingly we do not express an opinion or provide any assurance on it.

Responsibilities of Management for the Financial Statements

Management is responsible for the preparation and fair presentation of the financial statements in accordance with U.S. generally accepted accounting principles, and for the design, implementation, and maintenance of internal control relevant to the preparation and fair presentation of financial statements that are free from material misstatement, whether due to fraud or error.

In preparing the financial statements, management is required to evaluate whether there are conditions or events, considered in the aggregate, that raise substantial doubt about the CDFI Fund's ability to continue as a going concern for one year after the date that the financial statements are available to be issued.



Auditors' Responsibilities for the Audit of the Financial Statements

Our objectives are to obtain reasonable assurance about whether the financial statements as a whole are free from material misstatement, whether due to fraud or error, and to issue an auditors' report that includes our opinion. Reasonable assurance is a high level of assurance but is not absolute assurance and therefore is not a guarantee that an audit conducted in accordance with GAAS, *Government Auditing Standards*, and OMB Bulletin No. 22-01 will always detect a material misstatement when it exists. The risk of not detecting a material misstatement resulting from fraud is higher than for one resulting from error, as fraud may involve collusion, forgery, intentional omissions, misrepresentations, or the override of internal control. Misstatements are considered material if there is a substantial likelihood that, individually or in the aggregate, they would influence the judgment made by a reasonable user based on the financial statements.

In performing an audit in accordance with GAAS, *Government Auditing Standards*, and OMB Bulletin No. 22-01, we:

- Exercise professional judgment and maintain professional skepticism throughout the audit.
- Identify and assess the risks of material misstatement of the financial statements, whether due to fraud or
 error, and design and perform audit procedures responsive to those risks. Such procedures include
 examining, on a test basis, evidence regarding the amounts and disclosures in the financial statements.
- Obtain an understanding of internal control relevant to the audit in order to design audit procedures that are
 appropriate in the circumstances, but not for the purpose of expressing an opinion on the effectiveness of
 the CDFI Fund's internal control. Accordingly, no such opinion is expressed.
- Evaluate the appropriateness of accounting policies used and the reasonableness of significant accounting estimates made by management, as well as evaluate the overall presentation of the financial statements.
- Conclude whether, in our judgment, there are conditions or events, considered in the aggregate, that raise substantial doubt about the CDFI Fund's ability to continue as a going concern for a reasonable period of time.

We are required to communicate with those charged with governance regarding, among other matters, the planned scope and timing of the audit, significant audit findings, and certain internal control related matters that we identified during the audit.

Other Information

Management is responsible for the other information included in the Agency Financial Report. The other information comprises the Table of Contents, Message from the Director, Overview, Program Discussion and Analysis, Administrative Discussion and Analysis, Status of Financial Management, and Appendix: Glossary of Acronyms but does not include the financial statements and our auditors' report thereon. Our opinion on the financial statements does not cover the other information, and we do not express an opinion or any form of assurance thereon.

In connection with our audit of the financial statements, our responsibility is to read the other information and consider whether a material inconsistency exists between the other information and the financial statements, or the other information otherwise appears to be materially misstated. If, based on the work performed, we conclude that an uncorrected material misstatement of the other information exists, we are required to describe it in our report.

Report on Internal Control Over Financial Reporting

In planning and performing our audit of the financial statements as of and for the year ended September 30, 2022, we considered the CDFI Fund's internal control over financial reporting (internal control) as a basis for designing audit procedures that are appropriate in the circumstances for the purpose of expressing our opinion



on the financial statements, but not for the purpose of expressing an opinion on the effectiveness of the CDFI Fund's internal control. Accordingly, we do not express an opinion on the effectiveness of the CDFI Fund's internal control. We did not test all internal controls relevant to operating objectives as broadly defined by the *Federal Managers' Financial Integrity Act of 1982*.

A deficiency in internal control exists when the design or operation of a control does not allow management or employees, in the normal course of performing their assigned functions, to prevent, or detect and correct, misstatements on a timely basis. A material weakness is a deficiency, or a combination of deficiencies, in internal control, such that there is a reasonable possibility that a material misstatement of the entity's financial statements will not be prevented, or detected and corrected, on a timely basis. A significant deficiency is a deficiency, or a combination of deficiencies, in internal control that is less severe than a material weakness, yet important enough to merit attention by those charged with governance.

Our consideration of internal control was for the limited purpose described in the first paragraph of this section and was not designed to identify all deficiencies in internal control that might be material weaknesses or significant deficiencies. Given these limitations, during our audit we did not identify any deficiencies in internal control that we consider to be material weaknesses. However, material weaknesses or significant deficiencies may exist that were not identified.

Report on Compliance and Other Matters

As part of obtaining reasonable assurance about whether the CDFI Fund's financial statements as of and for the year ended September 30, 2022 are free from material misstatement, we performed tests of its compliance with certain provisions of laws, regulations, contracts, and grant agreements, noncompliance with which could have a direct and material effect on the financial statements. However, providing an opinion on compliance with those provisions was not an objective of our audit, and accordingly, we do not express such an opinion. The results of our tests disclosed no instances of noncompliance or other matters that are required to be reported under *Government Auditing Standards* or OMB Bulletin No. 22-01.

Purpose of the Reporting Required by Government Auditing Standards

The purpose of the communication described in the Report on Internal Control Over Financial Reporting and the Report on Compliance and Other Matters sections is solely to describe the scope of our testing of internal control and compliance and the results of that testing, and not to provide an opinion on the effectiveness of the CDFI Fund's internal control or compliance. Accordingly, this communication is not suitable for any other purpose.

KPMG LLP

Washington, DC November 14, 2022

Financial Statements and Notes

Community Development Financial Institutions Fund Statements of Financial Position As of September 30, 2022 and September 30, 2021

(Dollar amounts in thousands)

Assets	 2022	 2021
Fund Balance with Treasury (Note 4) Loans Receivable, Net of Allowance for Bad Debt (Note 5)	\$ 2,709,465 1,199,963	\$ 2,616,735 1,259,228
Investment: Investments, Secondary Capital Interests Investments, Nonvoting Equity Securities, at Cost Investments, Nonvoting Equity Securities, at Fair Value (Note 6) Investments, Limited Partnership Interests Accrued Revenue Receivable (Note 12) Internal-use Software, Net of Accumulated Amortization	2,800 34,276 874 160,300 11,027	1,476 2,600 42,140 704 310,510 9,476
Other Assets Total Assets	\$ 450 4,119,155	\$ 442 4,243,311
Liabilities and Net Position		
Accounts Payable Awards Payable (Note 7) Accrued Payroll Accrued Annual Leave Debt (Note 8) Total Liabilities	\$ 851 - 904 1,108 1,254,249 1,257,112	\$ 1,175 7,366 776 1,057 1,308,034 1,318,408
Commitments and Contingencies (Note 9)		
Cumulative Results of Operations - All Other Funds Cumulative Results of Operations - Capital Magnet Fund (Note 12) Total Cumulative Results of Operations Unexpended Appropriations (Note 10) Total Net Position	\$ 33,087 727,968 761,055 2,100,988 2,862,043	\$ 42,205 714,967 757,172 2,167,731 2,924,903
Total Liabilities and Net Position	\$ 4,119,155	\$ 4,243,311

The accompanying notes are an integral part of these financial statements.

Community Development Financial Institutions Fund Statements of Operations and Changes in Net Position For the Years Ended September 30, 2022 and September 30, 2021

(Dollar amounts in thousands)

	 2022		2021
Revenue and Financing Sources:			
Appropriations (Note 10)	\$ 358,800	\$	1,332,373
Imputed Financing (Note 11)	964		892
Interest, Non-Federal	33,853		32,995
Interest, Federal	1,631		2,444
Dividends	125		70
Government Sponsored Enterprise Fees (Note 12)	248,148		438,358
Other	1,185		1,213
Equity in Gain of Associates, Net	170		130
Unrealized Gain on Investments	 4,072		15,395
Total Revenue and Financing Sources	 648,948		1,823,870
Expenses:			
CDFI Grants	\$ 198,656	\$	204,364
BEA Grants	25,723		105
CMF Grants	233,908		168,809
RRP Grants	101,416		1,091,091
Administrative Expenses (Note 13)	32,929		31,095
Reduction of Bad Debt Expense	(556)		(2,469)
Administrative Expenses Paid by Others (Note 11)	 964		892
Total Operating Expenses	593,040		1,493,887
Other Expenses			
Interest Expense, Federal	40,089		36,537
Unrealized Loss on Investments	 11,936		-
Total Expenses	645,065		1,530,424
Net Income	\$ 3,883	\$	293,446
Cumulative Results of Operations, Beginning of Year	\$ 757,172	\$	463,726
Net Income	 3,883	-	293,446
Cumulative Results of Operations, End of Year	\$ 761,055	\$	757,172

The accompanying notes are an integral part of these financial statements.

Community Development Financial Institutions Fund Statements of Cash Flows For the Years Ended September 30, 2022 and September 30, 2021

(Dollar amounts in thousands)

		2022		2021
Cash Flows from Operating Activities:				
Net Income	\$	3.883	\$	293.446
Adjustments to Reconcile Net Income to Net Cash Provided by/(Used in) Operations:	,	-,	-	
Equity in Gain of Associates		(170)		(130)
Amortization Expense		2,872		2,742
Accretion of Discount		(24)		(24)
Reduction of Bad Debt Expense		(556)		(2,469)
Unrealized Loss/(Gain) on Investments		7,864		(15,395)
Change in Assets and Liabilities:				
Decrease/(Increase)in Accrued Revenue		150,210		(55,610)
(Increase)/Decrease in Other Assets		(8)		31
(Decrease)/Increase in Accounts Payable, and Accrued Payroll		(196)		460
Decrease in Awards Payable		(7,366)		(17,624)
Increase/(Decrease) in Accrued Annual Leave		51		(13)
Net Cash Provided by Operating Activities		156,560		205,414
Cash Flows from Investing Activities:				
Loans Disbursed	\$	(77,087)	\$	(95,282)
Collection of Loan Principal		136,908		43,006
Proceeds from Redemption of Investments		1,500		-
Proceeds from Distribution from Investments		-		169
Purchases of NewInvestments		(200)		-
Purchases of Internal-use Software		(4,423)		(3,947)
Recovery of Loans Written Off		<u>-</u>		53
Net Cash Provided by/(Used in) Investing Activities		56,698		(56,001)
Cash Flows from Financing Activities:				
(Decrease)/Increase in Unexpended Appropriations, Net (Note 10)	\$	(66,743)	\$	1,939,805
Borrowings from Federal Financing Bank		75,075		94,049
Repayments to Federal Financing Bank		(133,665)		(41,325)
Borrowings from Treasury		27,912		17,309
Repayments to Treasury		(23,107)		(19,385)
Net Cash (Used in)/Provided by Financing Activities		(120,528)		1,990,453
Net Change in Fund Balance with Treasury		92,730		2,139,866
Fund Balance with Treasury, Beginning of Year		2,616,735		476,869
Fund Balance with Treasury, End of Year	\$	2,709,465	\$	2,616,735

The accompanying notes are an integral part of these financial statements.

Notes to Financial Statements

September 30, 2022 and 2021

Notes To Financial Statements September 30, 2022 and 2021

(1) Description of Reporting Entity

The Community Development Financial Institutions Fund (CDFI Fund), a government corporation, was created as a bipartisan initiative in the Riegle Community Development and Regulatory Improvement Act of 1994 (Public Law (P.L.) 103-325). The CDFI Fund was placed in the Department of the Treasury (Treasury) and began operations in July 1995.

The CDFI Fund operates various programs aimed at expanding the availability of credit, investment capital, and financial and other services in distressed urban, rural, and Native American communities. The CDFI Fund's mission is to expand economic opportunity for underserved people and communities by supporting the growth and capacity of a national network of community development lenders, investors, and financial service providers.

The major programs operated by the CDFI Fund are the:

- Community Development Financial Institutions (CDFI) Program
- Native Initiatives CDFI Assistance (NACA) Program
- Bank Enterprise Award (BEA) Program
- Capital Magnet Fund (CMF)
- CDFI Bond Guarantee Program (CDFI BGP)
- New Markets Tax Credit Program (NMTC)
- Small Dollar Loan Program (SDLP)
- Rapid Response Program (RRP)
- Equitable Recovery Program (ERP)

The CDFI Program provides financial and technical assistance awards to CDFIs which in turn provide services to create community development impact in underserved markets. Financial assistance awards take the form of grants, direct loans, and investments. Technical assistance grants provide assistance to start-up and early-stage CDFIs and entities planning to become CDFIs.

Through the NACA Program, a component of the Native Initiatives, the CDFI Fund provides grants to help create CDFIs and to build the capacity of Native CDFIs that serve primarily Native American, Alaska Native, and Native Hawaiian communities.

The BEA Program provides incentives to insured depository institutions (banks and thrifts) to invest in CDFIs and to increase their lending and financial services in distressed communities. Program participants are selected based on projected achievements. The awards are disbursed after the activities have been implemented successfully, to ensure that only completed activities are recognized and that the CDFI Fund's limited dollars are effectively leveraged with private capital.

CMF provides competitively awarded grants to CDFIs and qualified non-profit housing organizations. These awards can be used to finance affordable housing activities, as well as related economic development activities (including community service facilities). Award recipients are

Notes To Financial Statements September 30, 2022 and 2021

able to utilize funds to create financing tools such as loan loss reserves, revolving loan funds, risk-sharing loans, and loan guarantees. Organizations that receive CMF awards are required to provide housing and community development investments at least ten times the award amount.

The CDFI BGP was enacted through the *Small Business Jobs Act of 2010* (P.L. 111-240). The CDFI Fund administers the program and the Secretary of the Treasury (Secretary) issues guarantees for the full amount of bonds issued to support CDFIs that make investments for eligible community or economic development purposes. The bonds support CDFI lending and investment by providing a source of long-term, patient capital to CDFIs.

Under the NMTC Program, the CDFI Fund provides tax credit allocation authority to Community Development Entities (CDEs), which use these credits to attract private sector investment. Proceeds from these investments are used for community development purposes. Unlike the CDFI Fund's grant programs and the CDFI BGP, the tax credit allocation authority to CDEs has no effect on the financial statements of the CDFI Fund.

The SDLP, authorized by the *Dodd-Frank Wall Street Reform and Consumer Protection Act* (P.L. 111-203), was enacted through the *Consolidated Appropriations Act*, 2020 (CAA) (P.L. 116-260). The purpose of the SDLP is to provide grants for loan loss reserves and technical assistance to enable Certified CDFIs to establish and maintain small dollar loan programs.

The RRP was enacted through the *Coronavirus Response and Relief Supplemental Appropriations Act, 2021* (P.L. 116-260). The program is designed to quickly deploy capital, through grants, to Certified CDFIs to support, prepare for, and respond to the economic impact of the COVID-19 pandemic.

The ERP was also enacted through P.L. 116-260. The program is in the implementation stage and is designed to provide grants to CDFIs to respond to the economic impact of the COVID-19 pandemic.

(2) Limitations of the Financial Statements

The financial statements report the financial position, results of operations, changes in net position, and cash flows of the CDFI Fund as of and for the fiscal years (FYs) ended on September 30, 2022 and 2021, pursuant to the requirements of Title 31 of the United States Code 91, *Government Corporations*. While the statements have been prepared from the books and records of the CDFI Fund in conformity with accounting principles generally accepted in the United States of America (GAAP), the statements are in addition to the financial reports used to monitor and control budgetary resources which are prepared from the same books and records. The statements should be read with the realization that they are for a component of the United States (U.S.) Government, a sovereign entity.

Notes To Financial Statements September 30, 2022 and 2021

(3) Summary of Significant Accounting Policies

(a) Basis of Presentation

The American Institute of Certified Public Accountants (AICPA) has designated the Federal Accounting Standards Advisory Board (FASAB) as the standards-setting body for financial statements of federal governmental entities, with respect to the establishment of GAAP. Statements of Federal Financial Accounting Standards (SFFAS) 34, *The Hierarchy of Generally Accepted Accounting Principles*, issued by FASAB, provides authoritative guidance allowing federal entities to prepare financial statements in conformance with accounting and reporting principles issued by the Financial Accounting Standards Board (FASB), the private-sector standards-setting body. Accordingly, the CDFI Fund financial statements are presented in accordance with accounting standards published by FASB, and follows the full accrual basis of accounting under which revenues are recognized when earned and expenses recognized when incurred, regardless of when cash is exchanged.

(b) Use of Estimates

The preparation of financial statements in conformity with GAAP requires management to make estimates and assumptions that affect the reported amounts of assets and liabilities and disclosure of contingent assets and liabilities as of the date of the financial statements and the reported amounts of revenues and expenses during the reporting period. Actual results could differ from these estimates. Items subject to such estimates include allowance for bad debts, investments recorded at fair value, and the accrual of revenues for fees from Government Sponsored Enterprises (GSEs), comprised of the Federal National Mortgage Association (Fannie Mae) and the Federal Home Loan Mortgage Corporation (Freddie Mac).

(c) Fund Balance with Treasury

The CDFI Fund does not maintain cash in commercial bank accounts. Treasury processes cash receipts and disbursements. Fund Balance with Treasury is composed of appropriated and borrowed funds (financing accounts) that are available to pay liabilities and finance authorized awards and purchase commitments. Also included are restricted funds from the GSEs used to finance activities for CMF. For the purposes of the Statements of Cash Flows, the funds with the Treasury are considered cash.

(d) Loans Receivable, Net of Allowance for Bad Debt

Loans receivable relate to direct loans made to certain CDFI Program awardees and CDFI BGP recipients and are recorded at face value on the closing date. Direct and incremental loan costs are deemed to be de minimis. Any interest is recognized over the life of the loan, when earned. Principal amounts collected on loans receivable are included in cash flows from investing activities in the Statements of Cash Flows.

All amounts due and payable under the loans issued through the CDFI BGP are guaranteed by the U.S., acting through the Secretary, thus the possibility of a loss is remote.

The allowance for bad debt is the CDFI Fund's best estimate of the amount of credit losses in the CDFI Fund's existing loans. The allowance comprises specific loan analysis that considers portfolio level historical loss experience adjusted for current factors. The historical loss experience is based on actual loss history experienced by the CDFI Fund since inception

Notes To Financial Statements September 30, 2022 and 2021

of the loan portfolio. This actual loss experience is supplemented with other qualitative factors including delinquencies, adjusted asset to liability ratios of borrowers, and consideration of the number of historical loan restructurings.

The allowance includes observable and non-observable impairments. A loan is considered impaired if it is probable that the CDFI Fund will not collect all principal and interest contractually due. The CDFI Fund recognizes loans that have a credit quality indicator of "doubtful" or "loss" as an impaired loan. Impaired loans include loans modified in Troubled Debt Restructurings (TDRs) where concessions have been granted to borrowers experiencing financial difficulties only if the most current asset to liability ratio, excluding restricted assets, is below 100%. The TDR concessions may include a reduction in the interest rate on the loan, payment extensions, or other actions intended to maximize collection.

In order to calculate the impairment amount for each loan, the borrower's adjusted asset to liability ratio, excluding restricted assets, is reviewed and mapped to Standard and Poor's published default rates. The default rates represent the portion of each loan that is considered impaired. The impairment represents the present value of the expected future cash flows discounted at the loan's effective interest rate. Impairment losses are charged against the allowance and increases in the allowance are charged to bad debt expense. Loans are written off against the allowance when all possible means of collection have been exhausted and the potential for recovery is considered remote.

During FYs 2022 and 2021, the CDFI Fund did not receive any requests from awardees requesting an extension of their maturity date. Requests are processed in collaboration with the Treasury's Office of the Deputy Chief Financial Officer (ODCFO). A restructuring of a loan constitutes a troubled debt restructuring in accordance with FASB Accounting Standards Codification (ASC) 310-40, *Receivables – Troubled Debt Restructuring by Creditors*, if the creditor grants a concession to the debtor that it would not otherwise consider. When loan extensions are being processed, awardees do not make principal payments. The CDFI Fund continues to accrue and collect interest on all loans that are under restructuring subject to determination about eventual collectability.

(e) Investments

The CDFI Fund provides assistance to certain for-profit CDFI program awardees by purchasing various investments described below. The CDFI Fund is restricted from owning more than 50% of the equity of awardees and from controlling their operations. None of the investments meet the criteria for Variable Interest Entity Accounting.

CDFI Fund investments include the following:

Non-voting Equity Securities: Investments with a readily determinable fair value are
recorded at such fair value. Investments without readily determinable fair values are
recorded using the measurement alternative at cost minus impairment, plus or minus
subsequent adjustments for observable prices in orderly transactions for the identical
or similar investment of the same issuer. The CDFI Fund recognized no other-thantemporary impairment losses of these investments for the FYs ended September 30,
2022 and 2021.

Notes To Financial Statements September 30, 2022 and 2021

- Secondary Capital Interests: These interests are held-to-maturity and carried at
 amortized cost, subject to other-than-temporary impairments. Held-to-maturity debt
 securities are those debt securities in which the CDFI Fund has the ability and intent
 to hold the security until maturity. The interests are adjusted for the amortization/
 accretion of premiums or discounts. Premiums and discounts are amortized over the
 life of any related held-to-maturity security as an adjustment to yield using the
 straight-line method.
- Limited Partnership Interests: These interests are carried in accordance with the equity method of accounting by recognizing the pro-rata share of investee's profit/loss through the Statements of Operations and Changes in Net Position. A decline in the fair value of any investment below cost that is deemed to be other-than-temporary results in an impairment to reduce the carrying amount to fair value.

To determine if an impairment is other-than-temporary, the CDFI Fund considers whether: (1) it has the ability and intent to hold the investment until a market price recovery; and (2) evidence indicating the cost of the investment is recoverable outweighs evidence to the contrary. Evidence considered in this assessment includes the reasons for the impairment, the severity and duration of the impairment, changes in value subsequent to year-end, forecasted performance of the investee, and the general market condition in the industry in which the investee operates. The impairment is charged to net income and a new cost basis for the investment is established.

(f) Interest and Other Receivables

Interest and other receivables are included in *Other Assets* on the Statements of Financial Position. Interest is accrued on the outstanding loans receivable principal balances and investments based on stated rates of interest as earned and when determined collectible. Interest is not accrued past the maturity date of loans receivable and investments or on impaired loans with a loss credit quality indicator.

(g) Accrued Revenue Receivable and Government Sponsored Enterprises' Fees

The CDFI Fund receives fees from the GSEs, under the *Housing and Economic Recovery Act of 2008* (HERA). Per statute, the GSEs are required to set aside annual allocations equal to 4.2 basis points for each dollar of their unpaid principal balances of total new business purchases. The CMF receives 35% of these allocations. The fees are recognized as an unconditional restricted promise to give and recorded on an accrual basis, at their net realizable value, as they are considered recognizable and estimable. The reported accrual amounts are expected to be collected within one year.

(h) Internal-Use Software

Internal-use software represents the completed phases of various software placed in service pertaining to awards management.

The software is amortized using the straight-line method over the estimated useful life ranging from seven to ten years. Amortization expense for the FYs ended September 30, 2022 and 2021 was \$2.9 million and \$2.7 million, respectively.

Notes To Financial Statements September 30, 2022 and 2021

Employee and contractor costs for developing custom internal use software are capitalized when incurred for the design, coding, and testing of the software. Software in development is presented in *Other Assets* on the Statements of Financial Position and is not amortized until placed in service.

(i) Grant Expense and Awards Payable

As a resource provider, the CDFI Fund recognizes contributions made, including unconditional promises to give, as grant expense in the period made. Therefore, CDFI Program, CMF, RRP, and SDLP grant expenses and awards payable are recorded when the grantee meets the requirement to receive payment (i.e., satisfy the condition(s)). BEA Program grant expenses and awards payable are recorded when the CDFI Fund approves the BEA award to be made (i.e., at the time the funds are obligated) for banks and thrifts that have provided adequate documentation of retroactive qualifying transactions.

If the initial installment amount is less than the announced award amount, a recipient may become eligible for subsequent award installments. The remaining undisbursed award amount represents a conditional promise to give until the recipient meets the conditions to be entitled to the transfer of subsequent amounts. When the promise becomes unconditional, as applicable, the CDFI Fund accrues the award payable and recognizes the grant expense.

(j) Retirement Plans

CDFI Fund employees participate in the Federal Employees' Retirement System (FERS). The FERS was established by the enactment of the *Federal Employees' Retirement System Act of 1986* (P.L. 99-335). Pursuant to this law, FERS and Social Security automatically cover most employees hired after December 31, 1983.

Employees hired prior to January 1, 1984, were provided an opportunity to join both FERS and Social Security or remain in the Civil Service Retirement System (CSRS). The amount of cost recognized by the CDFI Fund for FERS and Social Security contributions for the FYs ended September 30, 2022 and 2021 was \$1.9 million and \$1.6 million, respectively.

For all employees, a Thrift Savings Plan (TSP) account is automatically established and the employee can have up to a predetermined maximum amount withheld from their base salary, which is deposited into their TSP account. The CDFI Fund makes matching contributions of up to 4% for FERS employees who contribute to their TSP account. Additionally, a 1% contribution is automatically made to TSP by the CDFI Fund for each employee. The amount of cost recognized by the CDFI Fund for these contributions for the FYs ended September 30, 2022 and 2021 was \$521 thousand and \$462 thousand, respectively.

There were no employees covered under CSRS as of September 30, 2022 and 2021, respectively.

(k) Accrued Annual Leave

Annual leave and compensatory leave is accrued as a liability when earned by the employee, and the accrual is reduced as leave is taken. The balance in this accrued liability account is computed using current pay rates. Sick leave and other types of non-vested leave are expensed as the leave is taken.

Notes To Financial Statements September 30, 2022 and 2021

(1) Debt

Debt represents borrowings payable to the Treasury and the Federal Financing Bank (FFB) that were incurred to fund direct loans made by the CDFI Fund and other aspects of permissible borrowing authority. The CDFI Fund recognizes these as related party transactions. The borrowings payable to Treasury are related to the unsubsidized portion of loans. Subsidies are costs to the government over the entire life of the loan. The borrowings payable related to the FFB represent the principal loans balances disbursed under the CDFI BGP. Principal repayments to the Treasury are required to be made based on the scheduled collections of loans receivable and are due September 30 of each year of maturity. Principal repayments to the FFB are made quarterly and semi-annually as collections are received by loan borrowers. See Note 8 for more information and disclosures related to debt.

(m) Contingencies

Liabilities for loss contingencies arising from claims, assessments, litigation, fines, penalties and other sources are recorded when it is probable that a liability has been incurred and the amount of the obligation can be reasonably estimated. Legal costs incurred in connection with loss contingencies are expensed as incurred.

(n) Revenue and Financing Sources

The CDFI Fund receives funding through appropriations from the U.S. Congress. The CDFI Fund receives two-year appropriations and a no-year appropriation to be used for financial and technical assistance awards, within statutory limits, and annual appropriations for operating expenses. Appropriations are recognized as a financing source at the time when 1) grant recipient has met the requirements to be allowed to use the CDFI Fund-issued grants; 2) the CDFI Fund accrues liabilities related to administrative expenses and internal-use software costs incurred; 3) the CDFI Fund acquires an investment; or 4) the CDFI Fund finances a loan, in part, with an initial direct loan subsidy. Also see Note 3(g) for the CDFI Fund's policy on GSE fee revenue recognition.

The CDFI Fund also receives fees from the eligible CDFIs, per the *Small Business Jobs Act of 2010*. Per statute, the fees are payable annually to the CDFI Fund based on the amount of the unpaid principal balance of the bond issue. The fees collected, recorded in *Other* on the Statements of Operations and Changes in Net Position, shall be used to reimburse the Treasury for any administrative costs incurred in implementing the CDFI BGP.

Occasionally, the CDFI Fund receives dividends on its equity investments and may use those funds for operating expenses. Dividends are recognized when earned, which is usually when declared.

Additional revenue is obtained from interest received on direct loans and on undisbursed borrowings of funds held by the Treasury. Interest is recognized when earned and determined to be collectible.

(o) Tax Status

As a government entity, the CDFI Fund, is not subject to federal, state, or local income taxes and, accordingly, no provision for income tax is recorded.

Notes To Financial Statements September 30, 2022 and 2021

(p) Classified Activities

The operating results of classified programs (those designated as classified by the U.S. Government which cannot be specifically described), if any, are included in our financial statements and are subjected to the same oversight and internal controls as our other programs.

(q) Fair Value Measurements

The CDFI Fund applies the provisions of ASC Topic 820, *Fair Value Measurements*, for fair value measurements of financial assets that are recognized or disclosed at fair value in the financial statements. The fair value hierarchy distinguishes between observable and unobservable inputs, which are categorized as follows:

- Level 1 inputs are quoted prices (unadjusted) in active markets for identical assets or liabilities that the CDFI Fund has the ability to access at the measurement date.
- Level 2 inputs are inputs other than quoted prices included within Level 1 that are observable for the asset or liability, either directly or indirectly.
- Level 3 inputs are unobservable inputs for the asset or liability.

See Note 6 for more information and disclosures relating to the CDFI Fund's fair value measurements.

(4) Fund Balance with Treasury

Fund Balance with Treasury (FBwT) as of September 30, 2022 and 2021 consisted of the following components:

	<u>2022</u>	<u>2021</u>		
(in thousands)				
Available	\$ 1,988,120	\$ 1,972,216		
Obligated	148,495	238,241		
Restricted	566,411	403,328		
Expired	 6,439	 2,950		
	\$ 2,709,465	\$ 2,616,735		

FBwT includes appropriated, borrowed funds and restricted funds available to pay liabilities and finance authorized financial award and purchase commitments. The available funds reflect appropriated funds that have yet to be committed. The obligated funds reflect appropriated funds that have been committed, but not yet disbursed. The expired funds reflect appropriated funds that are no longer available for obligation, but can be used to pay liabilities; expired funds cancel after five years and are no longer available for use. Restricted funds represent GSE fees received and are used to finance the CMF program, which provides competitive award grants to CDFIs and qualified non-profit housing organizations.

Notes To Financial Statements September 30, 2022 and 2021

(5) Loans Receivable, Net

The CDFI Fund assesses and monitors the credit quality of its loans on an ongoing basis using audited financial statements of awardees, unaudited disclosures, and IRS 990 forms. Loans receivable are disaggregated by general recourse versus asset-backed loans. The general recourse loan portfolio is disaggregated further by loans disbursed prior to October 1, 2011 (pre-2012) and loans disbursed on or after October 1, 2011 (2012-current). This delineation has been made as the CDFI Fund introduced a standard loan product in FY 2012 to reduce risk and exposure to the CDFI Fund by creating standard underwriting procedures, predictable amortization schedules, and scheduled interest payments. Asset-backed loans represent loans issued in conjunction with the CDFI BGP.

The CDFI Fund is exposed to several risk factors related to its general recourse loans receivable:

- Risk of a deteriorating economic climate and its impact on the CDFI Fund's collection of loans.
- Economic, industry, and geographic risks associated with unsecured loans to small financial institutions.

All amounts due and payable under the loans issued through the CDFI BGP are guaranteed by the U.S., acting through the Secretary, thus the possibility of a loss is remote.

The CDFI Fund's loan portfolio as of September 30, 2022 and 2021, delineated by delinquency category were as follows:

As of September 30, 2022

	Greater than 90		Total Loans
(in thousands)	Days Past Due	Current	Receivable
General Recourse Pre-2012	\$ 737	\$ 5,648	\$ 6,385
General Recourse 2012-Current	-	49,707	49,707
Asset-backed	-	1,149,112	1,149,112
	\$ 737	\$ 1,204,467	\$ 1,205,204
Less Allowance for Bad Debt			5,241
Total			\$ 1,199,963

As of September 30, 2021

		Greater than 90			Total Loans
(in thousands)	_	Days Past Due	 Current	_	Receivable
General Recourse Pre-2012	\$	820	\$ 6,716	\$	7,536
General Recourse 2012-Current		-	49,788		49,788
Asset-backed	_	<u>-</u> _	 1,207,701	_	1,207,701
	\$	820	\$ 1,264,205	\$	1,265,025
Less Allowance for Bad Debt				_	5,797
Total				\$	1,259,228

Notes To Financial Statements September 30, 2022 and 2021

Gross loans receivable in nonperforming status was \$737 thousand and \$820 thousand for the FYs ended September 30, 2022 and 2021, respectively. The CDFI Fund defines nonperforming status as any delinquent loan where an award recipient has not made any attempt to pay off the balance owed to the CDFI Fund or any loan referred to collections.

The activity in the allowance for bad debt by loan type in FYs 2022 and 2021 were as follows:

As of September 30, 2022

		Beginning Salance	Reco	overies	Add	eduction)/ ition of Bad bt Expense	Ending Balance		
(in thousands) General Recourse Pre-2012 General Recourse 2012-Current	\$ 1,524 4,273		\$	- -	\$	(370) (186)	\$	1,154 4,087	
2012 2010	\$	5,797	\$		\$	(556)	\$	5,241	

As of September 30, 2021

	Beginning Balance		Reco	overies	Ado	Reduction)/ dition of Bad ebt Expense	Ending Balance		
(in thousands) General Recourse Pre-2012 General Recourse 2012-Current	\$	\$ 2,083 6,130		53	\$	(612) (1,857)	\$	1,524 4,273	
	\$	8,213	\$	53	\$	(2,469)	\$	5,797	

Notes To Financial Statements September 30, 2022 and 2021

The allowance for bad debt attributable to loans individually evaluated for impairment and loans collectively evaluated for impairment as of September 30, 2022 and 2021 were as follows:

As of September 30, 2022

	Indi	<u> </u>		Collectively	Indi	ance for vidually	Co	wance for ollectively		
		uated for airment			Evaluated Impaired Loans		Evaluated Impaired Loans		A	Total llowance
(in thousands) General Recourse Pre-2012	\$	737	\$	5,648	\$	737	\$	417	\$	1,154
General Recourse 2012-Current Asset-backed		812		48,895 1,149,112		430		3,657		4,087
	\$	1,549	\$	1,203,655	\$	1,167	\$	4,074	\$	5,241

As of September 30, 2021

	Loan Individ Evaluat Impair		E	Loans Collectively Evaluated for Impairment	Allowance for Individually Evaluated Impaired Loans		Allowance for Collectively Evaluated Impaired Loans		-	Total Allowance	
(in thousands) General Recourse Pre-2012	\$	1,240	\$	6,296	\$	1,050	\$	474	\$	1,524	
General Recourse 2012-Current Asset-backed		812		48,976 1,207,701		445		3,828		4,273	
	\$	2,052	\$	1,262,973	\$	1,495	\$	4,302	\$	5,797	

Notes To Financial Statements September 30, 2022 and 2021

As of September 30, 2022 and 2021 impaired loans with a related allowance were as follows:

As of September 30, 2022

	Recorded Investment		P	Unpaid Principal Balance	Related Allowance		Re	verage ecorded vestment	Interest Income Recognized		
(in thousands) General Recourse Pre-2012	\$	737	\$	737	\$	737	\$	989	\$	_	
General Recourse 2012-Current		812		812		430		812		17	
	\$	1,549	\$	1,549	\$	1,167	\$	1,801	\$	17	

As of September 30, 2021

	Recorded Investment		P	Unpaid rincipal Balance	Related Allowance		Average Recorded Investment		Interest Income Recognized	
(in thousands) General Recourse Pre-2012 General Recourse 2012-Current	\$	1,240 812	\$	1,240 812	\$	1,050 445	\$	1,264 812	\$	- 17
	\$	2,052	\$	2,052	\$	1,495	\$	2,076	\$	17

There were no impaired loans for which there is not a related allowance as of September 30, 2022 and 2021.

The CDFI Fund recognizes interest income on impaired loans with a credit quality indicator of doubtful, as earned, in accordance with loan agreements.

For the FYs ended September 30, 2022 and 2021, the CDFI Fund had no new loans whose terms have been modified in TDRs.

For the FYs ended September 30, 2022 and 2021, grants in the amount of \$4.9 million and \$10.8 million, respectively, were disbursed to debtors owing receivables whose terms had been previously modified in TDRs. There were commitments in the amount of \$3.1 million to disburse grants to debtors owing receivables whose terms have been modified in TDRs as of September 30, 2021. There were no commitments as of September 30, 2022.

The CDFI Fund utilizes a rating system to classify each loan according to credit worthiness and risk. A description of each category (credit quality indicator) as of September 30, 2022 and 2021, in terms of the attributes of the borrower, the business environment in which the borrower operates or the loan itself, follows:

Notes To Financial Statements September 30, 2022 and 2021

<u>Pass</u> – Timely interest and highly probable principal payments; strong debt service capacity and viability;

<u>Likely</u> – Timely interest and principal payments likely; average debt service capacity and viability;

<u>Doubtful</u> – Weak debt service capacity and/or going concern issues; evidence of financial hardship; repayment may be possible with serious hardship;

Loss – Poor debt service capacity and going concern issues; in default; full loss is probable.

The credit quality indicators for loans receivable as of September 30, 2022 and 2021 were as follows:

As of September 30, 2022

	Pass	Likely	Do	ubtful	L	oss	Total
(in thousands)		 					
General Recourse Pre-2012	\$ 3,216	\$ 2,432	\$	-	\$	737	\$ 6,385
General Recourse 2012-Current	24,877	24,018		812		-	49,707
Asset-backed	1,149,112	-		-		-	1,149,112
	\$ 1,177,205	\$ 26,450	\$	812	\$	737	\$ 1,205,204

As of September 30, 2021

	Pass	Likely		Doubtful		Loss		Total	
(in thousands)				_					
General Recourse Pre-2012	\$ 4,124	\$	2,172	\$	420	\$	820	\$	7,536
General Recourse 2012-Current	25,079		23,897		812		-		49,788
Asset-backed	1,207,701		-		-		-		1,207,701
	\$ 1,236,904	\$	26,069	\$	1,232	\$	820	\$	1,265,025

(6) Investments, Nonvoting Equity Securities, at Fair Value

Investments accounted for at fair value consist of non-voting common stock held in for-profit CDFI Program awardees.

Recurring Fair Value Measurement

The CDFI Fund has one investment measured at fair value that is considered a level 1 input in the fair value hierarchy as there is a quoted price in an active market. The fair value of the investment was \$6.2 million and \$18.1 million as of September 30, 2022 and 2021, respectively. A downward

Notes To Financial Statements September 30, 2022 and 2021

adjustment was made for the quoted market price totaling \$11.9 million as of September 30, 2022. An upward adjustment was for the quoted market price totaling \$14.1 million as of September 30, 2021.

Nonrecurring Fair Value Measurement

The CDFI Fund has one investment that was measured at fair value on a nonrecurring basis due to observable price changes in September 2022 and 2021. The fair value of the investment was \$28.1 million and \$24.0 million as of September 30, 2022 and 2021, respectively. Upward adjustments were made for the observable price changes totaling \$4.1 million and \$1.3 million as of September 30, 2022 and 2021, respectively. The investment is considered a level 2 input in the fair value hierarchy.

(7) Awards Payable

As of September 30, 2022, there were no awards payable.

As of September 30, 2021, the awards payable were as follows:

(in thousands)	-	DFI gram	<u>I</u>	BEA	<u>RRP</u>	<u>Total</u>
Amount Payable:						
Within one year	\$	38	\$	284	\$ 7,044	\$ 7,366
Total Awards Payable	\$	38	\$	284	\$ 7,044	\$ 7,366

(8) Debt

The CDFI Fund's debt with FFB and Treasury totaled \$1,254.2 million and \$1,308.0 million as of September 30, 2022 and 2021, respectively.

During FY 2022, the CDFI Fund borrowed \$103.0 million for loans. This included \$78.3 million for CDFI BGP loans, \$14.3 million for CDFI BGP downward subsidy reestimate, \$1.8 million for direct loans, \$2.4 million for direct loan downward subsidy reestimate, and \$6.2 million to meet annual interest payments due to the Treasury, at interest rates ranging from 1.356% to 5.5%, depending on maturity dates or risk categories. The CDFI Fund's debt was reduced by repayments of CDFI BGP principal, repayments of direct loan debt, upward subsidy reestimates, and repayments of prior year cash balances brought forward to Treasury totaling \$156.8 million.

During FY 2021, the CDFI Fund borrowed \$111.3 million for loans. This included \$97.3 million for CDFI BGP loans, \$9.5 million for CDFI BGP downward subsidy reestimate, \$1.1 million for direct loans, \$0.3 million for direct loan downward subsidy reestimate, and \$3.1 million to meet annual interest payments due to the Treasury, at interest rates ranging from 1.92% to 5.83%, depending on maturity dates or risk categories. The CDFI Fund's debt was reduced by repayments of CDFI BGP principal, repayments of direct loan debt, upward subsidy reestimates, and repayments of prior year cash balances brought forward to Treasury totaling \$60.7 million.

Notes To Financial Statements September 30, 2022 and 2021

Interest paid in cash for the FYs ended September 30, 2022 and 2021 was \$40.1 million and \$36.5 million respectively.

The CDFI Fund has permanent indefinite borrowing authority to fund downward subsidy reestimates and annual interest payments to the Treasury. These costs do not reduce the CDFI Fund's Net Position.

The following table presents future debt maturities as of September 30, 2022:

(in thousands)	ousands) FY		Debt			
	2023	\$	44,043			
	2024		46,813			
	2025		48,743			
	2026		49,915			
	2027		50,910			
	Later years, through 2058		1,013,825			
	Total	\$	1,254,249			

(9) Commitments and Contingencies

Award, Purchase and Bond Guarantee Program Commitments

Unfilled award commitments amounted to \$249.0 million and \$232.3 million as of September 30, 2022 and 2021, respectively. Award commitments relate to CDFI Program, NACA Program, RRP, SDLP, and CMF awards which were approved by CDFI Fund management but not disbursed as of year-end. The CDFI Program, NACA Program, RRP, SDLP, and CMF award commitments are not considered liabilities at year-end because the awardees have not yet met the conditions required for payment. Award commitments of \$38 thousand pertaining to the CDFI Program as of September 30, 2021, are excluded from these amounts because they are reflected as liabilities on the CDFI Fund's Statements of Financial Position as these awardees have met the conditions required for payment, but funds have not yet been disbursed. There were no award commitments pertaining to the CDFI Program as of September 30, 2022. Award commitments of \$7.0 million pertaining to the RRP as of September 30, 2021, were also excluded from these amounts because they were reflected as liabilities as these awardees have met the conditions required for payment, but funds have not yet been disbursed. There were no award commitments pertaining to the RRP as of September 30, 2021.

Award commitments pertaining to the BEA Program of \$284 thousand as of September 30, 2021, represent expenditures incurred by awardees for which the CDFI Fund will compensate the awardee through a grant award and are excluded from these commitment amounts since they are reflected as liabilities on the CDFI Fund's Statements of Financial Position. There were no award commitments pertaining to the BEA Program as of September 30, 2022.

Purchase commitments of \$11.1 million and \$8.8 million as of September 30, 2022 and 2021, respectively, related to the unexpired portion of contracts, and purchase orders relating to goods and services not yet received.

Notes To Financial Statements September 30, 2022 and 2021

A commitment of \$3.3 million and \$2.0 million as of September 30, 2022 and 2021, respectively, related to the Economic Mobility Corps (EMC). Funding for the EMC was enacted through the *CAA* to be operated in conjunction with the Corporation for National and Community Service (CNCS). The EMC places national service members at Certified CDFIs to enhance their capacity to provide financial literacy, financial planning, budgeting, saving, and other financial counseling activities in distressed and underserved areas.

CDFI BGP unfilled commitments for related direct loan disbursements amounted to \$609.2 million and \$386.3 million as of September 30, 2022 and 2021, respectively. Actual disbursement is subject to borrowers satisfying certain conditions. Funding for such loans is covered by the CDFI Fund's established borrowing authority.

Contingency

The CDFI Fund has one pending or threatened litigation that has a reasonably possible likelihood of an unfavorable outcome; however, it is impossible to ascertain the amount or range of potential loss.

(10) Unexpended Appropriations

Unexpended appropriations as of September 30, 2022 and 2021 were as follows:

(in thousands)	 2022	_	2021
Beginning Unexpended Appropriations	\$ 2,167,731	\$	227,926
Appropriations Received	295,000		3,270,000
Appropriations for Subsidy Reestimate	17,797		16,008
Appropriations Cancelled	(820)		(701)
Appropriations Expended	(358,800)		(1,332,373)
Subsidy Adjustment (1)	(19,920)		(13,129)
Change in Unexpended Appropriations	(66,743)	_	1,939,805
Ending Unexpended Appropriations	\$ 2,100,988	\$	2,167,731

¹ Negative subsidy receipts for CDFI BGP and downward subsidy re-estimates for the CDFI Program direct loans and CDFI BGP

(11) Imputed Financing

Imputed financing represents specific expenses relating to the CDFI Fund paid for by another Federal organization. The components of imputed financing include pension costs for FERS retirement plans, Health Benefits Program costs, Group Life Insurance Program costs and professional service fees. Imputed financing and the related administrative expenses paid by others were \$964 thousand and \$892 thousand for the FYs ended September 30, 2022 and 2021, respectively.

Notes To Financial Statements September 30, 2022 and 2021

(12) Government Sponsored Enterprises' Fees – CMF

Under HERA, 12 USC 4567, the GSEs are required to set aside annual allocations of their unpaid principal balances of total new business purchases. The Federal Housing Finance Agency (FHFA), acting as the GSEs' conservator, suspended the implementation of these allocations before they were set to begin. In December 2014, the FHFA lifted its suspension of the GSEs' allocation and directed the GSEs to begin setting aside funds.

Based on their calendar year 2021 activities, the GSEs' transferred \$398.4 million to the CDFI Fund in February 2022 for the CMF Program. The GSEs' have a FY end of December 31. As a result, in Q1 of FY 2022, the CDFI Fund accrued revenue of \$87.8 million in anticipation of the fees received in February 2022. An accrual of \$160.3 million was made in anticipation of collections in FY 2023 for fees estimated through September 30, 2022.

Based on their calendar year 2020 activities, the GSEs' transferred \$382.7 million to the CDFI Fund in February 2021 for the CMF Program. The GSEs' have a FY end of December 31. As a result, in Q1 of FY 2021, the CDFI Fund accrued revenue of \$127.8 million in anticipation of the fees received in February 2021. An accrual of \$310.5 million was made in anticipation of collections in FY 2022 for fees estimated through September 30, 2021.

The *Cumulative Results of Operations – Capital Magnet Fund*, on the Statements of Financial Position, is composed entirely of restricted funds from collection of GSEs fees. Under federal statute, these funds have been specifically identified and are only designated for activities, benefits, or purposes of the CMF. Administrative expenses are covered by the GSE fees collected, and, as per the federal statute, amounts in the CMF shall be available to the Secretary to carry out a competitive grant program.

(13) Administrative Expenses

Administrative expenses consist of the following for the FYs ended September 30, 2022 and 2021:

(in thousands)	 2022	2021
Personnel compensation and benefits	\$ 15,712	\$ 13,797
Travel	6	-
Rent, communication, utilities and miscellaneous charges	1,361	1,234
Contractual services with other agencies	8,085	5,965
Contractual services with non-federal parties	3,925	6,609
Information technology systems maintenance	897	740
Amortization	2,872	2,742
Supplies and printing	71	8
Total	\$ 32,929	\$ 31,095

(14) Related Party Transactions

ASC Topic 850, *Related Party Disclosure*, defines being an affiliate of an entity as a related party. Affiliates of the CDFI Fund includes the Treasury who is considered the parent company. Related

Notes To Financial Statements September 30, 2022 and 2021

party transactions include those that occur between subsidiaries of a common parent. As a result, the CDFI Fund recognizes Interagency Agreements (IAAs) with Treasury subsidiaries as related party transactions. These related party expenses amounted to \$8.6 million and \$7.1 million for the FYs ended September 30, 2022 and 2021, respectively.

Expenses were recorded as follows: IAAs with Departmental Offices for financial management services, conference and events, postage, human resources services, and Treasury's Franchise Fund Shared Services Program for shared IT services, building rent and guards in the amount of \$4.4 million and \$3.8 million for FYs 2022 and 2021, respectively. An IAA with the Bureau of the Fiscal Service for accounting services, e-Travel and Procurement in the amount of \$1.5 million and \$1.3 million for FYs 2022 and 2021, respectively. An IAA with Alcohol and Tobacco Tax and Trade Bureau for IT services in the amount of \$2.7 million and \$2.0 million for FYs 2022 and 2021, respectively.

(15) Subsequent Events

The CDFI Fund has evaluated subsequent events from the date of statements of financial position through November 14, 2022, the date at which the financial statements were available to be issued, and determined there are no other items to disclose.

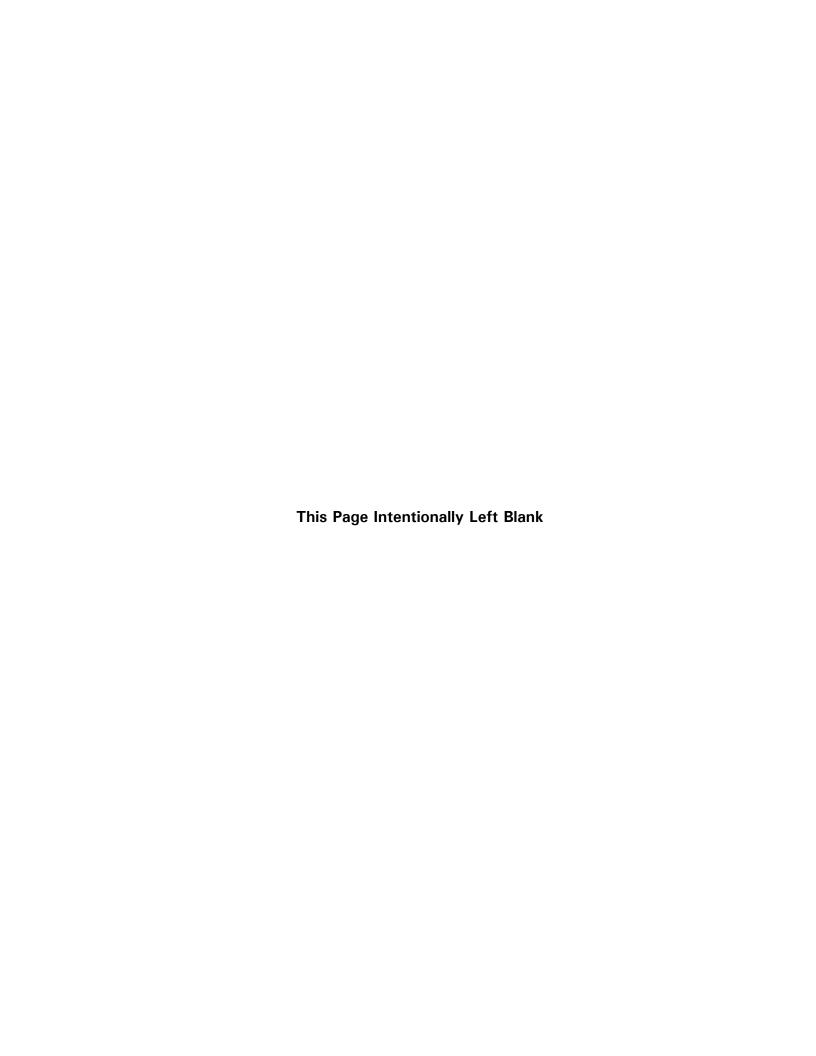
Appendix: Glossary of Acronyms

A ACR – Annual Certification and Data Collection Report AFR – Agency Financial Report AICPA – American Institute of Certified Public Accountants AMIS – Awards Management Information System ARM Framework – Assessment and Risk Management Framework ARP – American Rescue Plan Act ASC – Accounting Standards Codification
B Base-FA – Base Financial Assistance BEA Program – Bank Enterprise Award Program
CDE – Community Development Entity CDFI – Community Development Financial Institution CDFI ERP – CDFI Equitable Recovery Program CDFI Fund – Community Development Financial Institutions Fund CDFI Program – Community Development Financial Institutions Program CDFI Bond Guarantee Program - Community Development Financial Institutions Bond Guarantee Program CDFI RRP – CDFI Rapid Response Program CLTR - Certification Transaction Level Report CMF – Capital Magnet Fund CRA – Community Reinvestment Act CSRS – Civil Service Retirement System CTLR – Certification Transaction Level Report CY – Calendar Year
D DF-FA – Disability Funds – Financial Assistance
E EMC – Economic Mobility Corps
FA – Financial Assistance Fannie Mae – Federal National Mortgage Association FASAB – Federal Accounting Standards Advisory Board FASB – Financial Accounting Standards Board FDIC – Federal Deposit Insurance Corporation FERS – Federal Employees Retirement System FFB – Federal Financing Bank FHFA – Federal Housing Finance Agency Freddie Mac – Federal Home Loan Mortgage Corporation FY – Fiscal Year

```
G
GAAP – Generally Accepted Accounting Principals
GSE – Government Sponsored Enterprise
Н
HERA - Housing and Economic Recovery Act
HFFI – Healthy Food Financing Initiative
HFFI-FA – Healthy Food Financing Initiative – Financial Assistance
IAA - Interagency Agreement
IRS – Internal Revenue Service
IT - Information Technology
LLRs - Loan Loss Reserves
Ν
NACA Program – Native American CDFI Assistance Program
NMTC – New Markets Tax Credit
NMTC Program – New Markets Tax Credit Program
NRE – Non Real Estate
OCFO - Office of the Chief Financial Officer
OMB – Office of Management and Budget
P.L. – Public Law
PPC-FA – Persistent Poverty County-Financial Assistance
PPC - Persistent Poverty County
Q
QALICB – Qualified Active Low-Income Community Business
QEI – Qualified Equity Investment
QLICI – Qualified Low-Income Community Investment
RE- Real Estate
Riegle Act – Riegle Community Development and Regulatory Improvement Act of 1994
SDL Program – Small Dollar Loan Program
SECA – Small and Emerging CDFI Assistance
SFFAS – Statements of Federal Financial Accounting Standards
```

TA - Technical Assistance

TDR – Troubled Debt Restructuring
Title VI – Title VI of the Civil Rights Act
TLR – Transaction Level Report
TSP – Thrift Savings Plan





REPORT WASTE, FRAUD, AND ABUSE

Submit a complaint regarding Treasury OIG Treasury Programs and Operations using our online form: https://oig.treasury.gov/report-fraud-waste-and-abuse

TREASURY OIG WEBSITE

Access Treasury OIG reports and other information online: https://oig.treasury.gov/